

لمادة من مكتبة طلابنا ألم تحميل ملف المادة من مكتبة طلابنا ألم تحميل ملف الموقع الموق

# www.tlabna.net

مكتبه طلابنا تقدم لكم كل مايحتاج المعلم والمعلمه والطلبه , الطبعات الجديده للكتب والحلول ونماذج الاختبارات والتحاضير وشـروحات الـدروس بصيغـة الـورد والبي دي اف وكذلك عروض البوربوينت.



المملكة العربية السعودية Kingdom of Saudi Arabia





مرارت التحليم Ministry of Education

English Language Elementary Stage Sixth Elementary Grade Second Semester اللغة الإنجليزية المرحلة الابتدائية الصف السادس الابتدائي الفصل الدراسي الثاني





كتـاب الـطالـب و التمارين

STUDENT'S BOOK AND WORKBOOK



Mc Graw Hill طبعة ۱٤٤٢ هـ 2020 Edition



**(** 

Yoko Matsuka and Glenn McDougall





•



#### We Can! Student's Book 6

Published by McGraw-Hill Education, 2 Penn Plaza, New York, NY 10121. Copyright © 2017 by McGraw-Hill Education. All rights reserved. No part of this publication may be reproduced or distributed in any form or by any means, or stored in a database or retrieval system, without the prior written consent of McGraw-Hill Education, including, but not limited to, in any network or other electronic storage or transmission, or broadcast for distance learning.

ISBN: 978-1-4470-9032-8

Series consultant: Mayumi Tabuchi Project manager: Judy MacDonald Development editor: Steve Longworth Editor: Anne Tseng

Production manager: Alfonso Reyes

Designer: Peter Shaw

Exclusive rights by McGraw-Hill Education for manufacture and export. This book cannot be re-exported from the country to which it is sold by McGraw-Hill Education. This Regional Edition is not available outside Europe, the Middle East and Africa.

#### **Photo Credits**

SB: iii (tr) ©Tatweer Co. for Educational Services, 4 1 ©Tatweer Co. for Educational Services, 4 2 @krsmanovic/Shutterstock, 4 3 @Kuznetsov Alexey/Shutterstock, 4 4 @Master1305/Shutterstock, 4 5 @PR Image Factory/ Shutterstock, 4 6 ©Hi Brow Arabia/Alamy Stock Photo, 4 7 ©Stenko Vlad/ Shutterstock, 4 8 ©Tatweer Co. for Educational Services, 6 (tl) ©Hans Geel/Shutterstock, 6 (tc) ©Alexander Raths/Shutterstock, 8 (tl) ©De Visu/ Shutterstock, 8 (tr) ©Crystal Eye Studio/Shutterstock, 8 (l to r - t to b) ©prykhodov/123RF, 8 (I to r - t to b) ©Sergey Novikov/Shutterstock, 8 (I to r - t to b) @wandee007/123RF, **8** (I to r - t to b) @William Berry/Shutterstock, 8 (b) ©prochasson frederic/Shutterstock, 12 (I to r - t to b) ©Lucky Business/ Shutterstock, 12 (I to r - t to b) @Alizada Studios/Shutterstock, 12 (I to r - t to b) ©Benjamin B/Shutterstock, 12 (I to r - t to b) ©Rob Hainer/Shutterstock, 12 (I to r - t to b) @Ruta Production/Shutterstock, 12 (I to r - t to b) @PongMoji Shutterstock, **12** (I to r - t to b) ©Dannay/Shutterstock, **12** (I to r - t to b) ©Sergio33/Shutterstock, 12 (I to r - t to b) ©ronstik/Shutterstock, 12 (I to r - t to b) ©Hi Brow Arabia /Alamy Stock Photo, 14 (t to b) ©Kutlayev Dmitry, Shutterstock, 14 (t to b) ©Jon Schulte/Shutterstock, 14 (t to b) ©Zhax/ Shutterstock, **14** (t to b) ©Thitiwat.Day/Shutterstock, **15** (t to b) ©London Live/ Shutterstock, 15 (t to b) ©DUSAN ZIDAR/Shutterstock, 15 (t to b) ©etorres/ Shutterstock, 16 (t to b) © Tatweer Co. for Educational Services, 16 (t to b) ©Kite\_rin/Shutterstock, 16 (t to b) ©Kletr/Shutterstock, 16 (t to b) ©Zurijeta/ Shutterstock.com, 16 (t to b) ©Hi Brow Arabia/Alamy Stock Photo, 17 (cr) ©alsanger abdullah H/Shutterstock, **19** (tr) ©Tatweer Co. for Educational Services, 19 (c) @Volodymyr Dvornyk/Shutterstock, 23 (tr) @Tatweer Co. for Educational Services, 23 (bl) @xtock/Shutterstock, 23 (br) @Arcady/ Shutterstock, 24 (I to r - t to b) ©Chalintra.B/Shutterstock, 24 (I to r - t to b) ©KC Lens and Footages/Shutterstock, 24 (I to r - t to b) ©Boumen Japet/ Shutterstock, 24 (I to r - t to b) ©KC Lens and Footages/Shutterstock, 24 (I to r - t to b) ©Boumen Japet/Shutterstock, **24** (I to r - t to b) ©Chalintra.B/ Shutterstock, **24** (I to r - t to b)  $\mathbb{C}$ Mega Pixel/Shutterstock, **24** (I to r - t to b) ©Alex Kh/Shutterstock, **24** (I to r - t to b) ©Willyam Bradberry/Shutterstock, 24 (I to r - t to b) @Maffi/Shutterstock, 24 (I to r - t to b) @Jukov studio/ Shutterstock, 24 (I to r - t to b) @A\_stockphoto/Shutterstock, 24 (I to r - t to b) ©Daria Chichkareva/Shutterstock, **24** (I to r - t to b) ©Sky Antonio/ Shutterstock, 24 (I to r - t to b) ©Dudarev Mikhail/Shutterstock, 25 (tr) ©Ahmed Hamdy Hassan/Shutterstock, 25 (cr) ©Tatweer Co. for Educational Services, 31 (t to b) @Africa Studio/Shutterstock, 31 (t to b) @BestPhotoPlus/ Shutterstock, **31** (t to b) ©VaLiza/Shutterstock, **31** (t to b) ©maxim ibragimov/Shutterstock, 32 (tr) ©Aleksandr Kurganov/Shutterstock, 32 (l to r - t to b) © Iuliia Syrotina/Shutterstock, 32 (I to r - t to b) © Anna Azimi, Shutterstock, 32 (I to r - t to b) ©blue-sea.cz/Shutterstock, 32 (I to r - t to b) ©bestfotostudio/123RF, 36 (I to r - t to b) ©levgenii Meyer/Shutterstock **36** (I to r - t to b) ©sommai damrongpanich/Shutterstock, **36** (I to r - t to b) ©Madlen/Shutterstock, **36** (I to r - t to b) ©VIVIAN NG/Shutterstock, **36** (I to r - t to b) @HSNphotography/Shutterstock, 36 (I to r - t to b) @Calin Stan/ Shutterstock, 36 (I to r - t to b) @MIGUEL G. SAAVEDRA/Shutterstock, 36 (I to r - t to b) ©LightField Studios/Shutterstock, 36 (I to r - t to b) ©studiovin/ Shutterstock, 36 (I to r - t to b) @George Rudy/Shutterstock, 36 (I to r - t to b) ©Ivonne Wierink/Shutterstock, **36** (I to r - t to b) ©Bildagentur Zoonar GmbH/ Shutterstock, 40 (I to r - t to b) @Laborant/Shutterstock, 40 (I to r - t to b) ©Amith Nag/Shutterstock, 40 (I to r - t to b) ©stuar/Shutterstock, 40 (I to r - t to b) ©Aha-Soft/Shutterstock, **40** (I to r - t to b) ©kv naushad/Shutterstock, 40 (i to r - t to b) @FamVeld/Shutterstock, 40 (i to r - t to b) @Volodymy Burdiak/Shutterstock, 40 (I to r - t to b) ©Dino Osmic/Shutterstock, 40 (I to r - t to b) @Daniel\_Santos/Shutterstock, 41 1 @veronchick\_84/Shutterstock, 41 2 ©VECTORWORKS\_ENTERPRISE/Shutterstock, 41 3 ©Top Vector Studio/Shutterstock, 41 4 @Standard Studio/Shutterstock, 41 5 @Arcady Shutterstock, **41** 6 ©Paul Brennan/Shutterstock, **41** 7 ©Designer things/ Shutterstock, 41 8 @AveNa/Shutterstock, 41 9 @Walther S/Shutterstock, 41

10 @astudio/Shutterstock, 44 1 @Nesrudheen Matathoor/Shutterstock, 44 2 ©Tunde Gaspar/Shutterstock, 44 3 ©alsanger abdullah H/Shutterstock, 44 4 ©Zhukov Oleg/Shutterstock, 44 5 @geogif/Shutterstock, 44 6 @MikeDotta/ Shutterstock, 46 (tr) @Digital Archive Japan/Alamy Images, 46 (cr) @ZouZou/ Shutterstock, **46** (I to r) ©Tatweer Co. for Educational Services, **46** (I to r) ©Ai825/Shutterstock, 46 (I to r) ©© LJSphotography /Alamy Stock Photo, 46 (I to r) @NASA/NASA, 47 (t to b) @nontthepcool/Shutterstock, 47 (t to b) @margouillat photo/Shutterstock, 47 (t to b) @AlenKadr/Shutterstock, 47 (t to b) ©allamimages/Shutterstock, 47 (t to b) ©ANTHONY PAZ/Shutterstock, 48 (bcr) ©Surrphoto/Shutterstock, 48 (br) ©Olga Popova/Shutterstock, 51 (cr) ©Sergio Sergo/Shutterstock, **52** (I to r - t to b) ©CHOKCHAI POOMICHAIYA/ Shutterstock, 52 (I to r - t to b) @Madrolly/Shutterstock, 52 (I to r - t to b) ©Alexander Demyanenko/Shutterstock, **52** (I to r - t to b) ©Glow Images/Getty Images, **53** (tcr) ©LoopAll/Shutterstock, **53** (cr) ©Gabriele Tafuni - MB Artists/ McGraw-Hill Education, **53** (bcr) ©Eric Isselee/, **55** (tl) ©Dmitry Naumov/, **56** (c) ©Daxiao Productions/, 59 (cl) ©Tatweer Co. for Educational Services, 64 (br) veronchick\_84/Shutterstock, **65** (tl) ©Top Vector Studio/Shutterstock

WB: 74 (I to r - t to b) © Tatweer Co. for Educational Services, 74 (I to r - t to b) @Master1305/Shutterstock, 74 (I to r - t to b) @Ken Karp/McGraw-Hill Education, 74 (I to r - t to b), 74 (I to r - t to b) ©Hi Brow Arabia/Alamy Stock Photo, 74 (I to r - t to b) @Romrodphoto/Shutterstock, 74 (I to r - t to b) ©Kuznetsov Alexey/Shutterstock, **74** (I to r - t to b) ©krsmanovic/Shutterstock, 77 (I to r - t to b) ©De Visu/Shutterstock, 77 (I to r - t to b) ©Crystal Eye Studio/Shutterstock, **77** (I to r - t to b) ©prykhodov/123RF, **77** (I to r - t to b) ©wandee007/123RF, 77 (I to r - t to b) ©Sergey Novikov/Shutterstock, 77 (I to r - t to b) ©William Berry/Shutterstock, 83 (t to b) ©Kutlayev Dmitry/ Shutterstock, 83 (t to b) ©Jon Schulte/Shutterstock, 83 (t to b) ©Zhax/ Shutterstock, 83 (t to b) @Thitiwat.Day/Shutterstock, 851 @Tatweer Co. for Educational Services, 85 2 ©Kletr/Shutterstock, 85 4 ©Zurijeta/Shutterstock. com, **86** (cr) ©lan Cramman/Shutterstock, **93** (I to r) ©Chalintra.B/Shutterstock, 93 (I to r) ©Mega Pixel/Shutterstock, 93 (I to r) ©Jukov studio/Shutterstock, 93 (I to r) @Alex Kh/Shutterstock, 93 (I to r) @Maffi/Shutterstock, 100 1 ©BestPhotoPlus/Shutterstock, 100 2 @maxim ibragimov/Shutterstock, 100 3 ©VaLiza/Shutterstock, 100 4 ©Africa Studio/Shutterstock, 101 1 ©Aleksandr Kurganov/Shutterstock, 101 2 ©Anna Azimi/Shutterstock, 101 3 ©bluesea.cz/Shutterstock, **101** 4 ©bestfotostudio/123RF, **101** 5 ©luliia Syrotina/ Shutterstock, 105 (I to r - t to b) ©sommai damrongpanich/Shutterstock, 105 (I to r - t to b) ©LightField Studios/Shutterstock, 105 (I to r - t to b) ©VIVIAN NG/ Shutterstock, 105 (I to r - t to b) @George Rudy/Shutterstock, 105 (I to r - t to b) ©Calin Stan/Shutterstock, 105 (I to r - t to b) ©Bildagentur Zoonar GmbH/ Shutterstock, 106 (I to r - t to b) ©Ivonne Wierink/Shutterstock, 109 (I to r - t to b) ©Daniel\_Santos/Shutterstock, **109** (I to r - t to b) ©stuar/Shutterstock, 109 (I to r - t to b) ©Dino Osmic/Shutterstock, 109 (I to r - t to b) ©Sofiaworld/ Shutterstock, 109 (I to r - t to b) @Aha-Soft/Shutterstock, 109 (I to r - t to b) ©Eric Isselee/Shutterstock, 109 (I to r - t to b) @Laborant/Shutterstock, 109 (I to r - t to b) @Amith Nag/Shutterstock, 110 1 @veronchick\_84/Shutterstock 110 2 ©Standard Studio/Shutterstock, 110 3 ©VECTORWORKS\_ENTERPRISE/ Shutterstock, **110** 4 ©Arcady/Shutterstock, **110** 5 ©Top Vector Studio/ Shutterstock, 110 6 @Walther S/Shutterstock, 110 7 @Designer things/ Shutterstock, 110 8 @AveNa/Shutterstock, 110 9 @Paul Brennan/Shutterstock, 110 10 @astudio/Shutterstock, 110 11 @Patricia Marroquin/Shutterstock, 110 12 ©Scott Latham/Shutterstock, **110** 13 ©Kavee Vivii/Shutterstock, **110** 14 ©Rob Wilson/Shutterstock, 110 15 ©Ken Wolter/Shutterstock, 110 16 ©NCortinhal/ Shutterstock, **111** (t to b) ©TEA OOR/Shutterstock, **111** (t to b) ©Tero Hakala/ Shutterstock, 111 (t to b) ©Artur Didyk/Shutterstock, 113 1 ©Tunde Gaspar/ Shutterstock, 113 2 @MikeDotta/Shutterstock, 113 3 @alsanger abdullah H/ Shutterstock, 113 4 ©Nesrudheen Matathoor/Shutterstock, 113 5 ©Zhukov Oleg/Shutterstock, 113 6 @geogif/Shutterstock, 118 (tr) @Crystal Eye Studio/ Shutterstock.



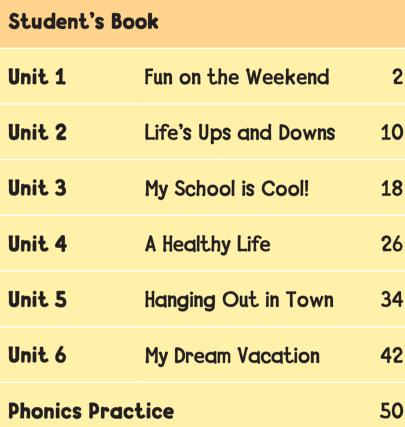
www.mheducation.com

WC 06 COMBO TEXT SR 2020 indd 2



# Contents













Unit 2	Life's Ups and Downs	10
Unit 3	My School is Cool!	18
Unit 4	A Healthy Life	<b>2</b> 6
Unit 5	Hanging Out in Town	34
Unit 6	My Dream Vacation	42
Phonics Practice 5		
Picture Dictionary 6		
Wordlist 6		
Audio Track Lists 6		
Grade 6 Objectives 68		
Workbook		69









# Unit 1 Fun on the Weekend

## **Finding Out Time**



Listen and practice. Then do it in pairs.



#### **Regular Verbs**

- 1. I cleaned my room.
- 2. You practiced on the trampoline.
- 3. He watched a DVD about sharks.
- 4. He **kicked** a ball for three hours.
- 5. They played computer games.
- 6. Fahad studied for six hours.
- 7. Ali cooked breakfast.
- 8. Noura stayed home.

That's boring.

That's great!

That's scary!

That's okay.

That's great!

That's fantastic!

That's great!

That's boring.



















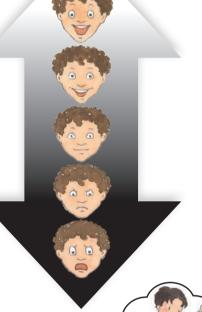
# -Challenge Time! ....

2 Ask, Listen, and Comment



- 1. That's fantastic!
- 2. That's great!
- 3. That's okay.
- 4. That's boring.
- 5. That's scary!
- Sit in a circle.Ask, answer, and make comments.

What did you do over the weekend?







## I Can ...

- ask a partner about his or her weekend and get the answers.
- listen to someone's answer about what he or she did over the weekend and make a comment.









## **Grammar in Action**

## 1 Listen and practice.



I practiced	We practiced
You practiced	You practiced
He / She practiced	They practiced







- 1. practiced, practiced → I practiced my English.
- 2. watched, watched → You watched a DVD.
- 3. cooked, cooked → She cooked breakfast.
- 4. kicked, kicked → He kicked a ball.
- 5. cleaned, cleaned  $\rightarrow$  They cleaned the house.
- 6. stayed, stayed → We stayed at home.
- 7. played, played → You played outside.
- 8. studied, studied → You **studied** a little.



## Listen and practice. Then do it in pairs.



Regular Verbs		
for <b>ed</b> say /t/	for <b>ed</b> say /d/	
practice - practiced	clean – <b>cleaned</b>	
watch – watched stay – stayed		
cook - cooked	play – <b>played</b>	
kick - kicked study - studied		





Ц

# Challenge Time! ...

4 Verb Game

CD1 07

Can you write and play the Verb Game and beat a partner?

Verb Game 1 (practice)

cooked	practiced	played
watched	kicked	studied
$\stackrel{\wedge}{\sim}$	cleaned	stayed





## ✓I Can ...

- say the past form of six regular verbs.
- say two things that I did over the weekend.









## **Reading and Writing**





How much flour /
How many tomatoes ...?
We have some /
We don't have any ...

1 Listen and read. Circle the answers in the chart.



How much flour do we need?

2 cups of flour

How many tomatoes do we need?

4 tomatoes

WE NEED	HOW MUCH	HOW	WE HAVE/
		MANY	WE DON'T HAVE
flour	1 cup 2 cups		YES NO
oil	½ a cup 1 cup		YES NO
cheese	1 cup 3 cups		YES NO
tomatoes		4 6	YES NO
peppers		2 3	YES NO
mushrooms		10 8	YES NO



Why don't we make a pizza?

We have some flour, but we don't have any oil.

- Listen and circle YES or NO in the chart. Practice in pairs.
- Write two sentences with some, any, and but.

We have \_\_\_\_\_ but we don't have \_\_\_\_\_

We \_\_\_\_\_ but \_\_\_\_\_.



Challenge Time! -

4 Ordering in a Restaurant

Can you be a waiter or waitress and take an order from a partner?



### I Can ...

- ask and answer questions with How many and How much and make sentences with some and any.
- read an English menu and order at a restaurant.





## **Phonics**



## Listen, read, and practice.







sand

nt




tent



### Listen and check $(\checkmark)$ nd or nt. Then complete the words.





Listen and circle the words ending in nd and nt. Then chant.



There is sand all around, Golden sand in the sun!

There's a tent on the land, There is sand in my hand. There's a tent on the sand. Golden sand in the sun!

## **Advice Time** -

Actions speak louder than words.






# Challenge Time! ...

In the Shopping Mall

Can you be an information person and show a partner the right store?



## I Can ...

- say, read, and write words ending in nd and nt.
- read English store signs in town.



Now go to pages 50, 51



# Unit 2 Life's Ups and Downs

## **Finding Out Time**

**Irregular Verbs** 



Listen and practice. Then test a partner.

What good / bad things happened to you last year?



#### **Good Things**

- 1. I won a table tennis game by 21 to 3.
- 2. I got first place in a race.
- 3. I was team captain.
- 4. I made a rocket.
- 5. I saw a rainbow.

#### **Bad Things**

- 6. We **lost** a football game by 8 to 0.
- 7. I caught a cold.
- 8. My dad had an operation.
- 9. I broke my leg.
- 10. We were stuck in an elevator.























# - Challenge Time! ...

2 Ask, Listen, and Comment



1. Can you ask a question?

What happened to you yesterday / last week / last month / last year?



- 2. Can you listen to the answer and then make a comment?
  - 1. Congratulations!
  - 2. So did I.
  - 3. How nice!
  - 4. Sorry about that.
  - 5. How scary!

## I Can ...

- talk about a good or a bad thing that happened to me in the past.
- quickly make comments about what happened in the past.







## **Grammar in Action**





I won	We won
You won	You won
He / She won	They won







2. won, won → We won a football game.

3. got, got → I got 200 points in a computer game.

4. was, was → I was sick.

5. made, made → I made a tree house.

6. saw, saw → I saw a rainbow.

7. caught, caught → I caught a big fish.

8. had, had  $\rightarrow$  We had a cake.

9. broke, broke → I broke my glasses.

10. were, were → We were happy.



Listen and practice. Then do it in pairs.



Irregular Verbs		
win – won	see – <b>saw</b>	
lose – lost	catch – caught	
get – <b>got</b>	have, has – <b>had</b>	
am, is – <b>was</b>	break – <b>broke</b>	
make – made are – were		





# - Challenge Time! ...

4 Verb Game



Can you write and play the Verb Game and beat a partner?

Verb Game 1 (practice)

was	had	made
got	caught	saw
lost	broke	were



### Verb Game 2



## ✓I Can ...

- say the past form of six irregular verbs.
- say two sentences using past tense irregular verbs.









## **Reading and Writing**



Listen and read. Then chant.



## My Brother Khaled

My brother Khaled Went to the cupboard, To find something to eat. But when he got there, The cupboard was bare, And so he had nothing to eat.

He went to the grocer's, To buy some fruit and milk. But when he came back, He was holding an empty brown bag!

Poor Khaled!





Practice in pairs. Then change the verb tense and chant.



had went went got was came was gets is has is goes goes comes



# · Challenge Time! -

What did they cook?

Listen to the chant and circle the words. Can you say what they cooked?

We had some meat / chicken. but we didn't have any cheese / butter.

We had some tomatoes / salad. but we didn't have any macaroni / bread.

We had some *carrots* / *onions*. but we didn't have any potatoes / apples.

We had some rice / flour. but we didn't have any eggs / oil.

We had some juice / milk, but we didn't have any mustard / ketchup.



Comment on the chant. I think it's boring / interesting / funny / easy / difficult.

### ■I Can ...

- read and write the My Brother Khaled chant in the past or present tense and add my own pictures.
- use some and any in sentences and write a new chant.













## **Phonics**



### Listen, point, and practice.



f	ph	gh
frog	phone	laugh





- 1. \_\_\_\_ riends
- 2. \_\_\_\_ oto
- 3. ele \_\_\_\_ ant
- 4. lau \_\_\_\_





f	ph	gh
f	ph	gh
f	ph	gh
f	ph	gh



### Listen and read. Then chant.



**Enough!** 

Don't laugh!

I know it's tough!

But it's lots of fun!





### Complete the sentences with the words.

enough photo funny

- 1. No, thank you. I don't want any more. It's \_\_\_\_\_
- 2. It's a \_\_\_\_\_ story. It makes me laugh.
- 3. Can I see your \_\_\_\_\_? You look really cool!

## **Advice Time**

Every day of your life is a page of your history.



Challenge Time!

**5** A Fun Day



Read what Mohammed wrote about his day.

Yesterday, we went to an adventure park. Our father drove *us* there.

My sister and I saw some friends from school and played with *them*. Then we went on rides with our parents. It was great fun!

After the rides, Dad got *me* a burger. My sister didn't want

one, so he got *her* an ice cream. We were really good, so Dad promised to take *us* again next week. I can't wait!

He saw me / you / him / her He drove us / them



## 6 Can you rewrite about Mohammed's day?

Yesterday, Mohammed went to an adventure park. Their father drove them there.

Mohammed and his sister saw ...

After the rides, his father got ...

Your writing is so neat.



### I Can ...

- say, read, and write words with f, ph, and gh.
- read and rewrite a short text using *me, you, him, her, us, them.*







Now go to pages 52, 53



# Unit 3 My School is Cool!

## **Finding Out Time**

1

Listen and practice.



What's the name of your school?

BEDROX
ELEMENTARY
SCHOOL


Littlerock Elementary School. / Bedrock Elementary School.



Yes, we do. Every day. / No, we don't. We bring our own.

How many students are there in your school?

2. About 1,000 / 500 / 100. I don't know.









It starts at 7:00 / 7:30 / 8:00 / 8:30.

2 Practice in pairs and change the information.

# -Challenge Time! ...

3 My School





Can you fill in the blanks and then talk about your school?

Hi! Let me introduce my schoo	ıl.
The name of my school is	•
There are about	students in my school.
We	school lunch at our school.
Our school	a school bus.
We	a school uniform.
Our school starts at	•



Your school sounds cool!

Wow! That's a lot of students!

## I Can ...

- ask a friend three questions about his or her school.
- write about my school and talk about it.







## **Grammar in Action**





Which subject do you like most this year?
 This year I like math.

Which subject did you like most last year?Last year I liked PE.


Which grade are you in this year?
 This year I am in the 6th grade.

4. Which grade were you in last year?

Last year I was in the 5th grade.

Which city do you live in?We live in Najran.

6. Which city did you and your parents go to last year?
Last year we went to Riyadh.





Ask a partner the questions and get the real answers.

3 Listen and practice. Then do it in pairs.



do – did are – were like – liked go – went
--

# Challenge Time! ..

4 Subject Race

Can you write and play Subject Race and beat a partner?

Subject Race 1 (practice)

language	science	math
social studies	$\searrow$	English
PE	art	history



### Subject Race 2

## ✓I Can ...

- talk about my favorite subject this year and last year.
- say which grade I'm in this year and which grade I was in last year.







## **Reading and Writing**



Listen and read. Then chant.



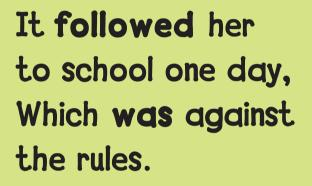
## Rana Had a Little Lamb

Rana had a little lamb.

Its fleece was white as snow.

Everywhere that Rana went,


The lamb was sure to go.



It **made** the children laugh and play,
To see a lamb

at school.







Practice in pairs. Then change the verb tense and chant.



had was went was followed was made has is goes is follows is makes



# Challenge Time!

Listen, Match, and Present

Can you copy the rules, add pictures, and make a poster?



for help when you have a problem. Don't shout:

English in class! Listen

Stand up when you present.

speak clearly. Ask

Don't forget too much noise when you play games.

to the teacher. Use

Don't make to do your homework.

Speak your CD when you study English.



Can I see your pictures? Very nice!



 read the Rana Had a Little Lamb chant, rewrite it in the present tense, and present it with pictures.



 read, write Our English Class Rules, make a poster with pictures, and present it.







## **Phonics**



Listen, point, and practice.









2 Listen and complete the words. Use sc, sk, or sq.







\_\_ uare



arf



\_\_ ate



\_\_ ueeze



\_\_ ary



\_\_\_ irt



\_\_ uid



He's sq\_\_\_\_\_ oranges.
 He's making orange juice.



3. He likes the sea.

He's sc\_\_\_\_\_



an





## **Advice Time**

What is learned in youth is carved in stone.





# Challenge Time! -



### **My School**



Can you read and then write about your school? Use photos or draw pictures.

I live in a small town. I have a lot of friends and we all go to the same school.

Our school is really cool!

There are about 20 classrooms, a library, a big yard, and an art workshop.

The principal's office and the teachers' lounge are on the ground floor.

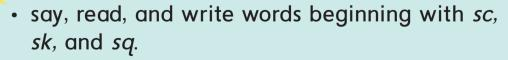
There are "smart classrooms" in our school with computers, projectors, and interactive boards! We really like using our "smart classroom."



### Now write about your school.

I live in	(name of town)
	(1101111)

## I Can ...



 read about someone's school and write about my own school.







Now go to pages 54, 55



# Unit 4 A Healthy Life

## **Finding Out Time**



Listen and practice. Then test a partner.



What should you do to live a healthy life?

### Good Things I Should Do

- 1. I should get up early.
- 2. I should drink a lot of water.
- 3. I should eat three meals a day.
- 4. I should brush my teeth well.
- 5. I should do some exercise.
- 6. I should go to bed early.

### Bad Things I Shouldn't Do

- 7. I shouldn't eat too much junk food.
- 8. I shouldn't drink too much soda.
- 9. I shouldn't watch too much TV.
- 10. I shouldn't stay up late.
- 11. I **shouldn't play** too many computer games.
- 12. I shouldn't skip breakfast.





26

11.

# -Challenge Time!

2 Healthy Life Test



### Can you say if you live a healthy life every day?

- 1. Practice the frequency markers.
- 2. Do the questionnaire. Add up the total score.
- 3. Talk to a partner about your score.

	l always do (10 points)	l usually do (8 points)	I sometimes do (5 points)	l usually don't (2 points)	I never do (O points)
1. I get up early.					
2. I eat breakfast.					
3. I go to bed early.					
4. I brush my teeth.					
5. I play with my friends.					
6. I play outside.					
7. I take a bath or shower.					
TOTALS					

50-70 points
I live a very healthy life.

30-50 points
I live a so-so healthy life.

Less than 30 points
I don't think I live a healthy life.



## I Can ...

- say two things I should or shouldn't do to live a healthy life.
- say if I live a healthy life or not.



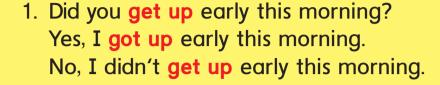




## **Grammar in Action**











Did you drink milk this morning?
 Yes, I drank milk this morning.
 No, I didn't drink milk this morning.





Did you eat breakfast this morning?
 Yes, I ate breakfast this morning.
 No, I didn't eat breakfast this morning.





Did you brush your teeth this morning?
 Yes, I brushed my teeth this morning.
 No, I didn't brush my teeth this morning.





- 2 Ask a partner the questions and get the real answers.
- Listen and practice. Then do it in pairs.



Regular Verbs	Irregular Verbs
play – <b>played</b>	get up – <b>got up</b>
talk – <b>talked</b>	eat – <b>ate</b>
brush – <b>brushed</b>	do - <b>did</b>
watch - watched	go to bed - went to bed
	drink – <mark>drank</mark>



# · Challenge Time! ..

4 Verb Game

Can you write and play the Verb Game and beat a partner?

Verb Game 1 (practice)

drank	ate	brushed
did	stayed	played
followed	got	went



### Verb Game 2

	Look! Y	ou missed one. There!
• • • • • • • • • • • • • • • • • • • •		



- answer two past tense questions about what I did this morning.
- ask a partner or teacher two questions about what they did this morning.





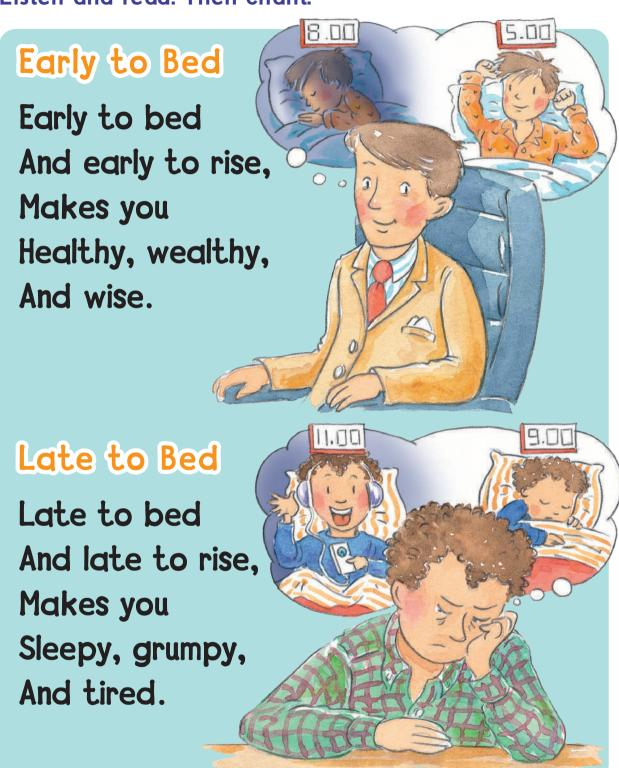


## **Reading and Writing**



Listen and read. Then chant.





Practice in pairs. Person A says *Early to Bed* first, then Person B says *Late to Bed*. Then change.



# ·Challenge Time! -

What's the matter?

Can you listen, read, and match with the pictures? Mime and practice in pairs.

I have a headache.

Did you play too many computer games?

Yes, I did. I know I shouldn't, but the new games were really exciting!

I have a toothache.

Do you brush your teeth every day?

Well, usually. But sometimes I forget.

I have a stomachache.

Did you have breakfast in the morning?

No, I didn't. I know I should, but I wasn't hungry.

I have an earache.

Do you clean your ears?

Well, I try. But sometimes I forget.









### ✓I Can ...

- read and practice the Early to Bed chant by myself.
- ask and answer questions about aches and give reasons.







## **Phonics**



Listen, point, and practice.





purple





2 Listen and complete the words. Use *ur* or *ir*.



sh \_\_\_ t



g \_\_\_\_



t \_\_\_ tle



b \_\_\_ ger





Read and then listen.



Story of a Horse from a Farm

A horse from a farm asked a purple bird in the park, "Do you like corn?" "Yes, I do," answered the purple bird. And chirp, chirp, she flew away.



Good health is a crown the healthy wear that only the sick can see.





Challenge Time! .

4 Clothing Store

Can you be a storekeeper and do the shopping dialogue with a partner?



#### ✓I Can ...

- say, read, and write words with ur and ir.
- do a shopping dialogue with a partner.



33

Now go to pages 56, 57

Unit 4


Good-bye.



# Unit 5 Hanging Out in Town

### **Finding Out Time**

1 Listen and practice. Then act out in pairs.





# -- Challenge Time! ..

2 Showing the Way



Can you give a partner directions to a place?
Use the map on page 34. Start at the yellow circle.



go straight, keep walking, turn right at the next signal, turn left at the next / second corner It's on your left.
It's in front of you.
It's behind you.
It's opposite the bus stop.
It's next to the school.

#### I Can ...

- tell a partner how to get to two places on the map.
- give someone directions in my town when I'm asked.







#### **Grammar in Action**



Listen and chant Going To.



- I want a stapler and staples.
   I'm going to the stationery store.
- You want some candy.You're going to the candy store.
- My brother wants a new DVD.He's going to the DVD store.
- Mom wants some bread and cakes.
   She's going to the bakery.
- We want some books.We're going to the bookstore.
- 6. Grandma and Grandpa want some flowers and pots.

They're going to the flower store.







# Listen and practice. Then do it in pairs.



I'm going	We're going
You're going	You're going
He's / She's going	They're going



# Challenge Time! ..

**Shopping Game** 

Can you play the Shopping Game and beat a partner?

Where are you going?

bakery stationery store		coffee shop
DVD store bookstore		flower store
butcher shop	convenience store	supermarket

#### What do you want?

a stapler	some candy	a new DVD
some bread and cakes	some books	some flowers and pots
some meat	a newspaper	some eggs

That's right! Well done. It's fun. Let's do it again.

## I Can ...

- say six names of stores.
- say what I want and where I'm going to buy it.



GOAL 36



Unit 5



## **Reading and Writing**

Grammar Toolbox

there is

there was



Listen and read. Then chant.



# There Was a Little Green House

There was a little green house,
And in the little green house,
There was a little brown house,
And in the little brown house,
There was a little yellow house,
And in the little yellow house,
There was a little white house,
And in the little white house,
There was a little red heart.





Change "house" to something else and chant in pairs.



box bottle

fish

book

doll

letter















# -- Challenge Time! .... There are ...

There were ...

Write, Draw, and Present



Can you write your own version of the There Was a Little Green House chant and add pictures? Use words for rooms and things in the rooms.

#### A Big White House

There was a big white house,

And in the big white house,

There were two floors.

And on the first floor.

There was a

And next to the living room,

There was a

And on the second floor.

There were two bedrooms.

And in the bedrooms.

There were \_

Talk about the rooms in your house and the things in them.

#### I Can ...

- read and chant the There Was a Little Green House chant.
- write my own version of the There Was a Little Green House chant, add my own pictures, and present it.









#### **Phonics**



Listen, point, and practice.



**u\_e** cube



**ue** barbecue



Listen and number. Then unscramble the letters and write.



stuesi



deTsuya



tuec



eguh



uqmsoe



ubel

3 Unscramble the words and write the sentences. Begin with a capital letter.

garden

have

barbecues

like

to

in

our ir

June

gave

we

of

glue

my

friend

me

a) (huge)

bottle

# **Advice Time**

He who shows you the right way, is the same one who follows it.





# Challenge Time! ...



#### Signs

Can you read the signs?

















8.





9.



NO BALLS

#### ✓I Can ...

 say, read, and write words with u\_e (clever e) and ue.



• read six signs in my town in English.



Now go to pages 58, 59

41

Unit 5



# Unit 6 My Dream Vacation

## **Finding Out Time**

Listen and practice. Then do it in pairs.







It takes about ... two / three / four / five / six / seven / eight / nine hours.





# ·Challenge Time! ..

**In-Flight Ordering** 



Can you be a flight attendant and take an order from a partner?

Good evening. What would you like to drink?

Hi. I'd like some juice, please.

Here you go.

Thank you.

Apple or orange juice?

Apple juice, please.

You're welcome.

- 1. What would you like to drink? Orange juice, apple juice, water, or cola?
- 2. What would you like to eat?
- 3. What are you going to drink after dinner?

Beef or fish? Noodles or rice?

Tea, coffee, green tea, or juice?

#### ►I Can ...

- · say where I'm going, how long it takes, and what I'm going to do on a trip.
- · do a dialogue between a flight attendant and a customer with a partner.







Unit 6



#### **Grammar in Action**







- 1. I'm going to visit the city of Abha in Asir.
- 2. You're going to watch camel races in Riyadh.
- 3. **He's going to visit**the Children's Art Show
  at the Kingdom Tower.
- 4. She's going to shop in Dubai.
- 5. We're going to go rock climbing in the Wadi Rum Reserve, in Jordan.
- They're going to eat traditional dishes in Lebanon.









#### Listen and practice. Then chant in pairs.



I'm going to visit	We're going to visit
You're going to visit	You're going to visit
He's / She's going to visit	They're going to visit



# - Challenge Time! -

**Travel and Do** 

Can you play Travel and Do and beat a partner?

Where are you going?

Najran	Lebanon	Jordan
Dubai	Dubai Jeddah	
Riyadh	Riyadh Oman Jiza	

#### What are you going to do there?

ride	drive	shop	
climb	eat	swim	
visit	camp	watch	

Only two more! You've got it!





#### I Can ...

- chant the Going To + Verb chant.
- · say where I want to go on my trip and what I want to do there.





45



Unit 6



# Reading and Writing



Listen and read. Then chant.



VISION العليق السعودية السعودية المملكة العربية السعودية KINGDOM OF SAUDI ARABIA

This is the Kingdom of Saudi Arabia, A great and blessed land, Where the two Holy Mosques stand. The future will be strong and bright For all the children of the land, The vision will come true And all will be good and right! With the faith of the nation. With health and education. The vision will come true For all the population! The ships will come and go, From all over the globe. Businesses big and small, The Kingdom they will call The leader of them all!



1. small

2. globe

3. business

4. leader











# Challenge Time! -

Read, Match, and Present

Can you read, match, and complete the chant with these phrases? Listen and check.

very sleepy very hungry very thirsty so cute

My Little Brother
Why did you eat all the soup?
Because I was
Why did you drink all the juice?
Because I was
Why did you take my panda?
Because it's!
And why did you sleep in my bed?
Because I was
You have a bed!



#### ■I Can ...

Yours is nicer!

- read the Vision 2030 Kingdom of Saudi Arabia chant by myself.
- write my own chant, add my own pictures, and present it with my opinion.



Why did you ...?

Because it's so cute.

Because I was very







#### **Phonics**



#### Can you read these words?



1. Sounds and Letters	2. Days
beautiful, clouds, seas, enough, interesting, silently, white, shining, barbecue, laughing, photo, square, scarf, squid	Sunday, Monday, Tuesday, Wednesday, Thursday, Friday, Saturday
3. Months	4. Pronouns
January, February, March,	I, you, he, she, it, we, they
	I, you, he, she, it, we, they mine, yours, his, hers, ours, theirs



Listen, read, and chant.



I went to the mall and bought a new shirt.

I put it on, but it was too big.

I took it back and got a smaller one.

I put it on, but it wasn't big enough.

What can I do?





# **Advice Time**

He who lives sees many things, and he who travels sees many more.





Challenge Time!



#### **Holiday Postcard**

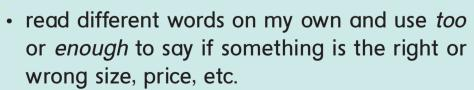


Can you pick one place you want to go and write a postcard from your trip?

Sunday, August 7th
From Honolulu

Dear Saeed,
How are you? I'm in Hawaii.
It took six hours to fly here.
I'm having a great time in Honolulu.
I'm learning to surf. It's great!
See you soon,
Billy







• read and write a short postcard from my trip.



Now go to pages 60, 61

Unit 6

77/00 10:05 DM

## Long Vowels and Clever e





Listen and say.



2 Point and say the key words. Then listen and check.







































### **Phonics Practice**

#### **Phonics Toolbox** tap = tape + e = Pete pet + e pin = pine + e = hope hop + e cub = cube + e






































- 3 Practice in pairs. Say and spell the words.
- Word Race. Write as many words as you can with Long Vowels and Clever e.



**51** 

1/7/00 10:05 DM

#### **Polite Vowels**





































ee











## **Phonics Practice**

### -ey









## -ie





#### 00











#### **-0e**







-OW

-ue





ui













3 Word Race. Write as many words as you can with Polite Vowels.
53

# **Vowel Digraphs and Murmuring Sounds**





**1** Listen and say.



2 Point and say the key words. Then listen and check.







OW





**-00** (short)





**-00** (long)





au











oi



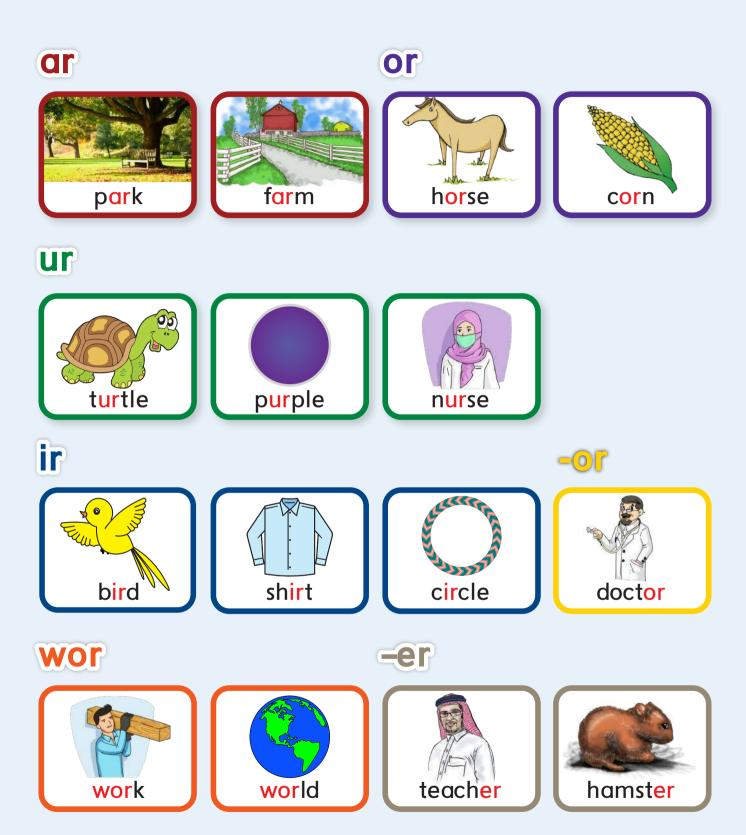








### **Phonics Practice**



3 Spelling Bee. Write and say as many words as you can with Vowel Digraphs and Murmuring Sounds. Play in class.



1/7/00 10:00 DM

## **Consonant Digraphs**

















ch





















wh











# **Phonics Practice**

#### **Phonics Toolbox** t + h + h = sh = th c + h = ch t + h = th = ph + h n + g = -n**g** c + k w + h = wh= -c**k**

th









th









•

-ng









-ck










#### **Consonant Blends**




























cl









Cr











# **Phonics Practice**

#### **Phonics Toolbox**

$$g + r = gr$$

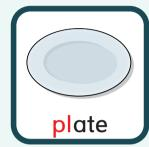
$$s + n = sn$$

s + t

pl









pr









# **More Blends**

















spr









•

#### **More Rules**





cd4 12 1 Listen and say.



2 Point and say the key words. Then listen and check.











igh













-le (ending)











### **Phonics Practice**

# -tion (ending)







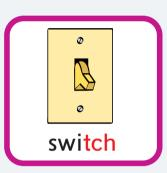


# -tch (ending)









# Challenge!

cold

CD4 14	3	Listen	and	complete.
				knock

. !

B. Who's there?

A. Lettuce.

B. Lettuce who?

A. Lettuce in. It's \_\_\_\_\_ out here!





on

A. \_\_\_\_\_!

B. Who's there?

A. Isabel.

B. Isabel who?

A. Isabel necessary \_\_\_\_\_a bicycle?



#### •

# **Picture Dictionary**



bought (buy) p48



bottle p38



break p10



brush my teeth p26



candy p36



catch a cold p10



change p33



clean my room p2



climb p44



clothing store p33



cooked (cook)



do some exercise p26








doll p38



drink p26



eat three meals p26



eggs p37



elementary school p34



fantastic p3



get up p26



get first place p10



go to bed p26



great p3



have an operation p10



junk food p26







kick the ball p2



lamb p22



letter p38



lose a game p10



make a rocket p10



play computer games p2



post office p34



scarf p33



school bus p18



school uniform p18



see a rainbow p12



sign p41







(no) skateboards p41



skip breakfast p26



sleepy p30



stay home p2



stay up late p26



stuck in an elevator p10



studied (study)



supermarket p34



table tennis p10



team captain p10



trampoline p2



win (a prize) p10



# **Word List**

after against apple juice art astronaut ate	17 22 43 21 46 28
bakery beef bare behind Blue cheese bookstore bought boots boring bottle breakfast break broke brush my teeth brushed bus stop butcher shop	36 43 14 35 7 36 48 9 2 38 3 12 10 26 28 34 37
came camel races candy candy store cakes catch caught caught a cold change Children's Art Show city cleaned climb clothing store coffee shop Congratulations! convenience store cooked corner cry cupboard	14 44 36 36 36 12 12 10 33 44 20 2 44 33 37 11 34 2 2 34 46 14
diving did dish do some exercise Do not litter drank drink DVD	42 3 44 26 41 28 26 36
early eat eggs elementary school	27 27 37 18

15L	
elevator English English camp Excuse me.	10 21 42 34
fantastic far first place floated by flower store fly followed fruit salad	2 34 10 46 36 49 22 7
get up get up go to bed goes going Good evening got got up grade grapefruit great green tea grumpy	12 26 26 14 36 43 10 28 20 9 2 7 30
had had a cake had an operation healthy heart how How many hundred	12 12 10 26 38 11 18
in front of introduce	35 19
junk food just around the corner	26 34
keep off keep walking kicked	41 35 2
lamb language last month last week last year laugh leek soup letter library lose	22 21 11 11 11 22 7 38 41 12

••••••	made mangos meals meat meat sauce	10 9 26 37 7
00000	near never newspaper	34 27 37
	okay on your left on your right operation orange juice outside	2 35 35 10 43 4
	meals meat meat sauce  near never newspaper  okay on your left on your right operation orange juice outside  PE played points post office practiced present principal's office projector  questionnaire  rainbow restaurant ride rocket rules  sandals saw scarf scary	20 2 12 34 2 23 25 25
•	questionnaire	27
	rainbow restaurant ride rocket rules	10 7 45 10 22
	school bus school lunch school uniform science seafood see share See you soon sick shining shoes should shower side dishes sightseeing signal silently skateboards skiing skip breakfast skis	9 10 33 2 18 18 18 21 7 12 46 49 12 46 9 26 27 7 42 35 46 41 42 26 9
	sleepy	30

Sorry about that. snowboards social studies sometimes sounds cool spaghetti stapler staples stationery store stayed stay up store straight stuck studied subject suits sunlight supermarket switch off	111 52 27 157 368 368 22 263 35 100 56 46 34 41
table tennis take a bath teachers' lounge team captain tennis match this year thought tired too much too many traditional dishes train station trampoline tree house turn left turn right	100 277 255 100 122 200 466 300 266 266 444 34 27 122 35 35 35
usually	27
visit	44
was was sure to go watch TV watched wealthy went were wise won wonder world	10 22 26 28 10 30 10 46 46
yesterday You're welcome.	11 43





#### CD 1 Audio Track List

		Addio Hack List
Track	Unit	Student Book Section
2	1	Exercise 1. Listen and practice
3	1	Exercise 2. Ask, Listen, and Comment
4	1	Exercise 1. Listen and practice
5	1	Exercise 2. Listen and chant
6	1	Exercise 3. Listen and practice
7	1	Exercise 4. Verb Game 1
8	1	Exercise 4. Verb Game 2
9	1	Exercise 1. Listen and read
10	1	Exercise 2. Listen and circle
11	1	Exercise 4. Ordering in a Restaurant
12	1	Exercise 1. Listen, read, and practice
13	1	Exercise 2. Listen and check
14	1	Exercise 3. Listen and circle the words
15	1	Exercise 4. In the Shopping Mall
16	2	Exercise 1. Listen and practice
17	2	Exercise 2. Ask, Listen, and Comment
18	2	Exercise 1. Listen and practice
19	2	Exercise 2. Listen and chant
20	2	Exercise 3. Listen and practice
21	2	Exercise 4. Verb Game 1
22	2	Exercise 4. Verb Game 2
23	2	Exercise 1. Listen and read
24	2	Exercise 2. Practice in pairs
25	2	Exercise 3. What did they cook?
26	2	Exercise 1. Listen, point, and practice
27	2	Exercise 2. Listen and circle
28	2	Exercise 3. Listen and read
29	2	Exercise 5. A Fun Day
30	3	Exercise 1. Listen and practice
31	3	Exercise 2. Practice in pairs
32	3	Exercise 3. My School
33	3	Exercise 1. Listen and chant
34	3	Exercise 2. Ask a partner questions
35	3	Exercise 3. Listen and practice
36	3	Exercise 4. Subject Race 1
37	3	Exercise 4. Subject Race 2
38	3	Exercise 1. Listen and read
39	3	Exercise 2. Practice in pairs
40	3	Exercise 3. Listen, Match, and Present

#### CD 2 Audio Track List

Track	Unit	Student Book Section
2	3	Exercise 1. Listen, point, and practice
3	3	Exercise 2. Listen and complete the words
4	3	Exercise 4. My School
5	4	Exercise 1. Listen and practice
6	4	Exercise 2. Healthy Life Test
7	4	Exercise 1. Listen and chant
8	4	Exercise 2. Ask a partner questions
9	4	Exercise 3. Listen and practice
10	4	Exercise 4. Verb Game 1
11	4	Exercise 4. Verb Game 2
12	4	Exercise 1. Listen and read
13	4	Exercise 3. What's the matter?

14	4	Exercise 1. Listen, point, and practice
15	4	Exercise 2. Listen and complete the words
16	4	Exercise 3. Read and then listen
17	4	Exercise 4. Clothing Store
18	5	Exercise 1. Listen and practice
19	5	Exercise 2. Showing the Way
20	5	Exercise 1. Listen and chant
21	5	Exercise 2. Listen and practice
22	5	Exercise 3. Shopping Game
23	5	Exercise 3. What do you want?
24	5	Exercise 1. Listen and read
25	5	Exercise 2. Chant in pairs
26	5	Exercise 3. Write, Draw, and Present
27	5	Exercise 1. Listen, point, and practice
28	5	Exercise 2. Listen and number
29	5	Exercise 4. Signs
30	6	Exercise 1. Listen and practice
31	6	Exercise 2. In-Flight Ordering
32	6	Exercise 1. Listen and chant
33	6	Exercise 2. Listen and practice
34	6	Exercise 3. Travel and Do
35	3	Exercise 3. What are you going to do there?
36	3	Exercise 1. Listen and read
37	3	Exercise 3. Read, Match, and Present
38	3	Exercise 1. Can you read these words?
39	3	Exercise 2. Listen, read, and chant
40	3	Exercise 3. Holiday Postcard

#### CD 3 Audio Track List

Track	Unit	Workbook Section
2	1	Exercise 1. Fill in the missing words
3	1	Exercise 1. Listen and practice
4	1	Exercise 1. Listen and practice
5	1	Exercise 1. Listen and write
6	1	Exercise 1. Listen and fill in the missing words
7	1	Exercise 1. Listen and practice
8	1	Exercise 1. Listen and match pictures and letters
9	1	Exercise 1. Listen and practice
10	2	Exercise 1. Listen and match
11	2	Exercise 1. Listen and practice
12	2	Exercise 1. Listen and fill in the chart
13	2	Exercise 1. Listen and draw lines
14	2	Exercise 1. Fill in the missing words
15	2	Exercise 1. Listen and practice the opinions
16	2	Exercise 1. Listen, match, and practice
17	2	Exercise 1. Listen and complete the missing words
18	3	Exercise 1. Listen and practice
19	3	Exercise 2. Listen and write
20	3	Exercise 1. Listen and fill in the missing words
21	3	Exercise 1. Fill in the missing words
22	3	Exercise 1. Fill in the missing words

23	3	Exercise 1. Write
24	3	Exercise 1. Listen and circle the words you hear
25	3	Exercise 2. Answer the questions
26	4	Exercise 1. Listen and match with the pictures
27	4	Exercise 3. Listen and then write
28	4	Exercise 1. Listen and check the correct box
29	4	Exercise 2. Listen and fill in the chart
30	4	Exercise 1. Listen and fill in the missing words
31	4	Exercise 1. Listen and match
32	4	Exercise 1. Listen and match
33	4	Exercise 2. Listen and fill in the missing words
34	5	Exercise 1. Listen and fill in the missing words
35	5	Exercise 1. Listen and draw
36	5	Exercise 1. Listen and match
37	5	Exercise 1. Listen and fill in the missing words
38	5	Exercise 1. Listen and practice
39	5	Exercise 2. Listen and fill in the missing words
40	5	Exercise 1. Listen and fill in the missing letters
41	5	Exercise 1. Listen and match
42	6	Exercise 1. Listen and practice
43	6	Exercise 1. Listen and practice
44	6	Exercise 1. Listen and match with the pictures
45	6	Exercise 1. Listen and draw lines
46	6	Exercise 1. Listen and fill in the missing words
47	6	Exercise 1. Answer the questions
48	6	Exercise 1. Listen, find, and circle
49	6	Exercise 1. Listen and read

#### CD 4 Audio Track List

Track	Unit	More! Section
2	1	Exercise 1. Listen and say
3	1	Exercise 2. Point and say the key words
4	2	Exercise 1. Listen and say
5	2	Exercise 2. Point and say the key words
6	3	Exercise 1. Listen and say
7	3	Exercise 2. Point and say the key words
8	4	Exercise 1. Listen and say
9	4	Exercise 2. Point and say the key words
10	5	Exercise 1. Listen and say
11	5	Exercise 2. Point and say the key words
12	6	Exercise 1. Listen and say
13	6	Exercise 2. Point and say the key words
14	6	Exercise 3. Listen and complete





		7/6 معارف ومهارات اللغة الإنجليزية للصف السادس الابتداقي				الفترة Session				
Sed Bed		the end of grade six students will be able to:					}			
الأدنى	0,	the tild of grade 5th state ins will be able to.	لأولى 1	الثانية 2 <sup>ا</sup>	الثالثة 3 <sup>ادا</sup>	الرابعة "اه	С			
		Domination and Language the compared around the often in the Parketin and the first of the Compared to the Com	L			4	1/			
×		Recognise and produce the consonant sound for <i>ph</i> as in 'photo', gh as in 'laugh'.			v		17			
×		Recognise and differentiate between the sounds of the sorres endings of third person singular Present Simple, as		'n			2/			
		in "walks", as in "reads" and as in "teaches".		·						
		Recognise and produce long vowels: ea as in 'teacher', ec as in "tree', i e as in "rice', ie as in "pie', ay as in								
×		"play", ai as in "train".	"ν'				3,			
		Recognise and produce some English digraphs: oa as in 'goat' and ow as in "yellow", oa as in "mouth" and ow as								
×		in "brown", owas in "window" and owas in 'town", ere as in "where", air as in "hair" and ear as in "wear".	ν̈́				4,			
×		Recognise and produce some English digraphs: of as in "oil" and oy as in "toy".	v'				- 5			
×		Recognise and produce long vowels and the <i>schwa</i> sound as in "car", as in forty", as in "brother".	<u> </u>	Ŋ,			- 6			
×		Recognise and produce long vowels: was in "huge" and we as in "barbecue", wr as in "purse' and ir as in "bird".		•		ν	7			
						,	_			
		Recognise and produce consonant endings: nk as in "bank", ng as in "spring", ck as in "clock", nd as in "sand", nt		Ŋ	ν̈́		8			
		as in 'tent'.					-			
		Recognise and produce the consonant blends: sk as in 'skate', sq as in "square' and sc as in "scarl".			∿'		9			
×		Recognise the silent gh as in "night" and the silent k as in 'knee".		V			1			
×		Ask questions using What, Who, Where, Why, Whose.	ν̈́	V	ν̈́	Ŋ	1			
×	grii	Identify countable and uncountable nouns (some - any) and ask and answer about quantity using How much			ν̈́		1			
	and Speaking	and How many.			,					
×	Sp.	Identify and talk about family and friends using the verb to be (Affirmative, Negative, Questions, Short	ν̈́				1			
^	and	Answers), the verb to have and possessive adjectives, can/can't								
×	ing	Tell the time (o' clock, balf past, a quarter to, a quarter past).		ν			1			
	Listeni	Talk about everyday activities using the Present Simple (Affirmative - Questions - Short answers - Negative)		ν̈́	ν̈́					
×	L.is	and adverbs of frequency (always, sometimes, never).					1			
×		Talk about occupations.		ν̈́			1			
		Talk about activities happening at the moment of speaking using the Present Progressive (Affirmative –		ν̈́						
×		Negative – Questions – Short answers).		,			l			
×		Talk about sports and household chores.	ν̈́	ν̈́			l			
×		Describe location (on, in, under, next to, between, opposite, in front of, behind).	· ·	•	ν̈́	ν	1			
		Talk about possession using possessive pronouns (mine, yours, his, hers), Whose and the Possessive Case ('s).	ν̈́			,	┝			
×			_		-		2			
×		Talk about different items in a house using <i>There is ! There are.</i>	√,		√ .		2			
×		Identify and talk about food,			√ .		2			
		Order at a restaurant using I'd like.	ν̈́		ν̈́	ν̈́	2			
		Give directions.				ν̈́	2			
×		Talk about rules using the imperative.			ν̈́	ν̈́	2			
		Use subject and object personal pronouns (I, you, he, etc. / me, you, him, etc.).	V	ν̈́	ν̈́	V	2			
×		Identify places in a town using the Past Simple of the verb to be.				۲.	2			
×		Talk about the different times of the day (in the afternoon, in the evening).		ν̈́	ν̈́	ν̈́	2			
		Use prepositions of time (in, on, before, at, after).		ν̈́	ν̈́	ν̈́	2			
		Talk about the past and describe past experiences using the Past Simple of the verb to be and There was / There			Ŋ	ν̈́				
×		were / There wasn't / There weren't.					- 3			
		Talk about past activities and events (Past Simple of regular and irregular verbs).		ν̈́	ν̈́	ν̈́	3			
		Make comparisons, e.g. people, animals, using the comparative and superlative form.	ν̈́			•	3			
		Talk about future plans using going to.	Ė			ν̈́	3			
		Use conjunctions (because, and, but).	ν̈́	ν̈́	ν̈́	ν	3			
		Use intensifiers (so, very).	ν'	v	ν 'V	ν'	3			
1/				,			┝			
×		Follow a simple text while listening to the audio recording,	ν' - '	Ŋ,	√	Ŋ'	3			
		Understand the main idea and/or basic information in short monologues or dialogues.	ν'	v'	∿'	ν̈́	- 3			
×		Read and count cardinal numbers (o1000),		ν̈́			3			
Х	.,	Read and comprehend simple sentences and simple texts.	ν̈́	ν̈́	ν̈́	ν̈́	3			
×	guil	Read simple illustrated stories.		ν̈́	ν̈́	ν̈́	4			
×	Reak	Recognise basic rules of punctuation,	ν̈́	ν̈́	Ŋ	ν̈́	4			
		Understand the main idea and specific information in short simple texts.	ν̈́	ν̈́	ν̈́	Ŋ	4			
		Associate verbal with visual information.	ν̈́	ν̈́	ν̈́	ν̈́	4			
×		Apply basic rules of punctuation (e.g. use capital letters, full stops, question marks, exclamation marks).	ν̈́	ν̈́	ν̈́	ν̈́	4			
×		Write short simple words/phrases to complete a paragraph.	ν	v'	ν̈́	ν̈́	4			
×	팚	Write simple sentences to convey personal information.	v	v	v'	ν	4			
×	Writing	Write short answers to simple questions.	ν̈́	v V	v V	ν̈́	4			
^	7					ν 'ν	4			
×		Use the definite and indefinite article (a/an/the),	٦,'	∿'	Ŋ,	'n	- 4			
















•





•





## Contents

Workbook			
Unit 1	Fun on the Weekend	71	
Unit 2	Life's Ups and Downs	79	
Unit 3	My School is Cool!	87	
Unit 4	A Healthy Life	95	
Unit 5	Hanging out in Town	103	
Unit 6	My Dream Vacation	111	



## Goal 01 - Fun on the Weekend: Finding Out Time

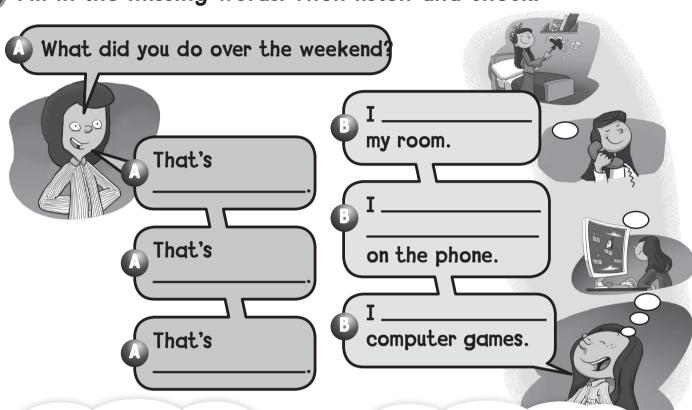
I can ask a partner about his or her weekend and get the answers.

Name

Class



Fill in the missing words. Then listen and check.



Read and practice.

boring, fantastic, great

- 1. clean cleaned
- 3. watch watched
- 5. play played
- 7. cook cooked

2. practice - practiced

cleaned, spoke, played

- 4. kick kicked
- 6. study studied
- 8. stay stayed

Write A, B, or C.



- A: A DVD about sharks is ...  $\square$  good for you.
- B: A big breakfast is ...  $\square$  scary.
- C: A trampoline is ... ☐ fun.



	Goal 02 • Fun on the Weekend: F	inding Out	Time	
	I can listen to someone's answer about wheekend and make a comment.  Name	nat he or she d		
1 Li	sten and practice.			EIRNA
1.	That's fantastic! 2. That's	great!	3. That	t's oka
	4. That's boring.	5. That's	s scary!	
2 Re	ead and write your comments.			
1.	Asma watched a documentary	about shar	rks.	
2.	Fahad kicked a ball for three h	ours.		
3.	Amal studied for two hours.			
4.	Imad cooked breakfast.			
5.	Rana practiced English for thre	e hours.		
3 w	rite A, B, or C.			
	A: They computer game B: She a documentary. C: I my room.		tched lyed aned	

M	1		
		Goal 03 • Fun on the Weekend: Gramm I can say the past form of six regular verbs. Name	Lo di
1	Lis	sten and practice.	
CD3 04	1.	Add t, t, t, t.  1. practiced 2. watched 3. cooke	ed 4. kicked
	2.	Add d, d, d. 1. cleaned 2. stayed 3. played	4. studied
2	W	rite the sentences in the past tense	Street Grant Control of Control o
	1.	I practice English every day. Yesterday	Tributary book woostook
	2.	Sabah cooks a big breakfast every day. Yesterday	
	3.	Fahad kicks a football every day. Yesterday	
	4.	We stay at home every day. Yesterday	





A: Saeed ... a ball.  $\Box$  played

B: Jim ... basketball.  $\square$  studied

C: He ... math.

 $\square$  kicked



#### Goal 04 - Fun on the Weekend: Grammar in Action

I can say two things that I did over the weekend.

Name Class



В

В

Α

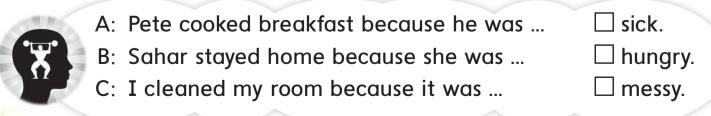
### Listen and write the numbers in the squares.



# Read the sentences and circle A or B about yourself. A = So did I. B = I didn't.

- 1. Ali watched a DVD over the weekend. A B
- 2. They cleaned the car over the weekend. A B
- 3. You played outside over the weekend. A B
- 4. Abdullah studied a little over the weekend. A B
- 5. Imad watched TV for three hours last night. A B
- 6. Fahad practiced skating last week. A
- 7. Mohammed kicked his new football. A B
- 8. Fatimah cooked dinner last night.


### Write A, B, or C.



Lis	sten and fill in the missing words.
	much many
1.	How flour do we need to make a cake? 3 cups.
2.	How eggs do we need? I think we need 4 eggs.
3.	How tomatoes are there in the fridge? 6 tomatoe
4.	How milk do you drink in the morning? About 2 d
5.	How apples do we need for the apple pie? I don know.
	some any
6.	We have sugar, but we don't have mil
7.	We have apples, but we don't have bananas.
8.	There is orange juice in the kitchen.
9.	There isn't oil in the bottle.
	There are chocolates in the box.



## Goal 06 - Fun on the Weekend: Reading and Writing I can read an English menu and order at a restaurant. Name Class Listen and practice. Fill in the missing words. What \_\_\_\_\_ you like? I'd like a \_\_\_\_\_ and \_\_\_\_ please. Sure. Just a \_\_\_\_\_. Use the example in Exercise 1 and write your own dialogues. 1. What \_\_\_\_\_ you like? and . Sure. \_\_\_\_\_. 2. \_\_\_\_\_ you like? I'd like \_\_\_\_\_ and \_\_\_\_. . Just a \_\_\_\_\_.



Write A, B, or C.



A: A dish is sometimes ...

 $\square$  round.

B: The moon is sometimes ...  $\square$  oval.

C: A spoon is usually ...

 $\square$  square.





I can say, read, and write words ending in *nd* and *nt*.

Name

Class



Listen and match pictures and letters. Then write the words.

	the words.			
08				
	r	nd	nt	
	0			

at Control of the Con	

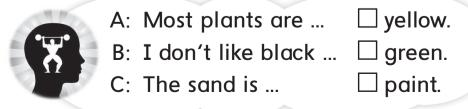
### Fill in the missing words and chant.

There is sand all around,
There is \_\_\_\_\_ in my \_\_\_\_.

Golden sand in the sun!
There's a \_\_\_\_\_ on the \_\_\_\_\_,
There's a \_\_\_\_\_ on the sand.

Golden sand in the \_\_\_\_!

### Write A, B, or C.





	Goal 08 - Fun on the Weekend: I can read English store signs in town.	: Phonics	
	Name	Class	
1	Listen and practice.	BILLY ST	
0	1. Billy Goats Suits and Coats	GOATS Suits and Coats	S SNOW
CD3 09	2. Blue Cow Shoes	SHOES	Juscy

## Match with the pictures.


3. Juicy Fruits

4. Snow Go!

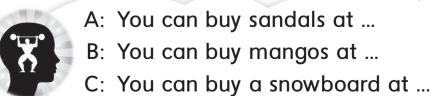
- 1. suits and coats \_\_\_
- 2. books and magazines \_\_\_
- 3. boots and shoes \_\_\_
- 4. fruits and vegetables \_\_\_
- 5. ice cream and drinks \_
- 6. sandwiches and burgers \_\_\_







### Write A, B, or C.



Ша	sports	store.

 $\square$  a fruit store.

 $\square$  a shoe store.



Goal 09 - Life's Ups an	d Downs: Finding Out Time
I can talk about a good or a	bad thing that happened to me in the past.
Name	Class






#### Listen and match.

- 1. Congratulations!
- 2. So did I. \_\_\_
- 3. How strange! \_\_\_
- 4. Sorry about that.
- 5. How scary! \_\_\_









#### Read and write your comments.

- 1. I won a table tennis game.
- 2. I saw a beautiful shooting star.
- 3. We lost a basketball game by 20 to 8.
- 4. We were stuck in a train.



#### Write A, B, or C.



- A: I ... my leg.
- B: I ... a cold.
- C: I ... first place in a race.
- ☐ caught
  - ⊒ got
- ☐ broke



	Goal 10 • Life's Ups and Do	wns: Finding Out	Time
	I can quickly make comments about	what happened in th	e past.
Ì	Namo	Class	



CD3 11

Listen and practice.

#### **Good things**

I saw a UFO / some balloons in the sky / a hang glider / a big bird.

I tried cooking for the first time / snowboarding / volleyball.

I went to an art gallery / a big festival / Australia.

#### **Bad things**

I broke my leg / my arm / my finger.

I had an operation / a bad cold / a fight.

I lost a football game / a race / a computer game.

Write one good thing and one bad thing that happened to you last year.

Good thing		
Bad thing		

Write A, B, or C.



A: It's May 17th today. Yesterday was ...  $\square$  2019

B: It's July this month. Last month was ...  $\square$  June.

C: It's 2020 this year. Last year was ...  $\square$  May 16th.

### Goal 11 • Life's Ups and Downs: Grammar in Action

I can say the past form of six irregular verbs.





#### Listen and fill in the chart.

0	
CD3 12	

Present	Past	Present	Past
1.	won	2. get	
3. see		4.	was
5.	made	6. lose	
7. catch		8.	had
9.	broke	10. are	

### Read and write your feelings about the good and bad things.

1.	Ι	won	a	basketball	game	by	6	to	0.	
----	---	-----	---	------------	------	----	---	----	----	--

2.	I was tear	n leader.	

- 3. We lost a tennis match by 3 to 0.
- 4. My uncle had an operation.
- 5. We were stuck in an elevator.

#### Hints:

- I was happy.
- I was sad.
- I was scared.
- I was worried.
- I was excited.

### Write A, B, or C.



- A: I won ...
- A. I WOII ...
- B: I lost ...
- C: I broke ...
- $\square$  a game.
- ☐ my leg.
- $\square$  my keys.



	Subjects		Past tense irregular verbs	5	Objects
1.	I		got		a trophy
2.	My brother		made		a UFO.
3.	My sister		won		a windo
4.	Mom		caught		a cold.
5.	Dad		broke		a race.
		ĺ		1	a rocket
6. Wı	<u> </u>	ences o	saw about yourself u	sing <i>yes</i>	terday /
Wilas	rite two sent	t montl			terday /

MO OC COMPO TEXT MD OCCO in 14 OC

Goal 13 · Life's Ups and Downs: Reading and Writing  I can read and write the My Brother Khaled chant in the past or present tense and add my own pictures.  Name	N				
Then listen and check.  My Brother Khaled  to the cupboard, To find something to eat.  But when he bare, And so he nothing to eat.  He to the grocer's, To buy some fruit and milk.  But when he back, He holding an empty brown bag.  Poor Khaled!  2 Write A, B, or C.  A: My Brother Khaled wasn't any food.  B: He didn't get any food.		I can read and write the <i>My Bi</i> tense and add my own pictures	rother Khaled chan s.	t in the past or	_
My Brother Khaled to the cupboard, To find something to eat. But when he bare, And so he nothing to eat. He to the grocer's, To buy some fruit and milk. But when he back, He holding an empty brown bag. Poor Khaled!  A: My Brother Khaled wasn't any food. B: He didn't get			s with past te	nse verbs.	
	CD3 14	My Brother Kha			
		My Brother Khaled			Hints:
To find something to eat.  But when he there, The cupboard bare,  And so he nothing to eat.  He to the grocer's, To buy some fruit and milk.  But when he back, He holding an empty brown bag.  Poor Khaled!  Write A, B, or C.  A: My Brother Khaled wasn't any food.  B: He didn't get any food.  the cupboard.		to the cu	ipboard,		was
But when he there, got  The cupboard bare,  And so he nothing to eat.  He to the grocer's,  To buy some fruit and milk.  But when he back,  He holding  an empty brown bag.  Poor Khaled!  2 Write A, B, or C.  A: My Brother Khaled wasn't any food.  B: He didn't get any food.  the cupboard.		To find something to	eat.		
The cupboard bare,  And so he nothing to eat.  He to the grocer's,  To buy some fruit and milk.  But when he back,  He holding  an empty brown bag.  Poor Khaled!  Write A, B, or C.  A: My Brother Khaled wasn't any food.  B: He didn't get any food.					
He to the grocer's, To buy some fruit and milk. But when he back, He holding an empty brown bag. Poor Khaled!  Write A, B, or C.  A: My Brother Khaled wasn't any food. B: He didn't get any food.		The cupboard	bare,		gou
He to the grocer's, To buy some fruit and milk. But when he back, He holding an empty brown bag. Poor Khaled!  Write A, B, or C.  A: My Brother Khaled wasn't any food. B: He didn't get any food.		And so he	nothing to	eat.	
But when he back, He holding an empty brown bag. Poor Khaled!  Write A, B, or C.  A: My Brother Khaled wasn't any food. B: He didn't get any food.		He to the	grocer's,		
He holding an empty brown bag. Poor Khaled!  Write A, B, or C.  A: My Brother Khaled wasn't any food. B: He didn't get any food.		To buy some fruit an	d milk.		
an empty brown bag. Poor Khaled!  Write A, B, or C.  A: My Brother Khaled wasn't any food. B: He didn't get any food.		But when he	back,		-
Poor Khaled!  Write A, B, or C.  A: My Brother Khaled wasn't  any food.  B: He didn't get  the cupboard.		He holding	g		
A: My Brother Khaled wasn't any food.  B: He didn't get the cupboard.		an empty brown bag	j		
A: My Brother Khaled wasn't  any food.  B: He didn't get  the cupboard.		Poor Khaled!			
B: He didn't get	2	Write A, B, or C.			
		B: He didn't get		□the	cupboard.

1			
	Goal 14 • Life's Ups and Downs: R	eading and Wri	ting
	I can use <i>some</i> and <i>any</i> in sentences and w	rite a new chant Class	
L	isten and practice the opinions.		

I think this chant is ... easy / exciting / funny / great.

Change the words and write your own chant. Draw a picture. Add an opinion. What did you cook?

We had some,
but we didn't have any
We had,
but we didn't have
We had,
but we didn't have
We had,
but we didn't
We had some,
so we cooked

Write A, B, or C.

A:	You put some in a cupboard.	☐ tennis
B:	They sell some at the grocer's.	$\square$ dishes
	You play but you eat fruit.	☐ fruit
	B:	<ul><li>A: You put some in a cupboard.</li><li>B: They sell some at the grocer's.</li><li>C: You play but you eat fruit.</li></ul>



	-	s and Downs: Phonics te words with f, ph, and gh.	Class 25年20
	Nume		
1	Listen, match, and	practice.	
16			
	f ph g	h	
4	Read and put in the partner.	e correct order. The	en check with a
2	•		
<b>&amp;</b>	partner.	But it's lo	en check with a  ts of fun!  s tough!
3	partner.  Don't laugh!	But it's lo I know it'	ts of fun!
3	partner.  Don't laugh!  Enough! _1	But it's lo I know it'	ts of fun!
3	partner.  Don't laugh!  Enough!  Write as many wor	But it's lo I know it'	ts of fun! s tough!
3	partner.  Don't laugh!  Enough!  Write as many wor	But it's lo I know it'	ts of fun! s tough!

Goal 16 • Life's Ups and Downs: Phonics  I can read and rewrite a short text using me, you, him, her, us, them.  Name Class
Listen and complete the missing words. Remember to use a capital letter at the beginning of sentences.
our we our us my them us me her he
Yesterday, went to an adventure park father drove there.  sister and I saw some friends from school and played with  Then we went on rides with parents. It was great fun!
After the rides, Dad got a burger. My sister didn't want one, so got an ice cream. We were really good, so Dad promised to take again next week. I can't wait!
Write 3 sentences about an outing with your family.
(where you went)
(what you did there)
(what someone got you)

Write A, B, or C.



A: Tell ...

B: The children played with ...

C: He drove ...

 $\square$  them.

 $\square$  us there.

☐ me a story, please.

6



I can ask a friend three questions about his or her school.

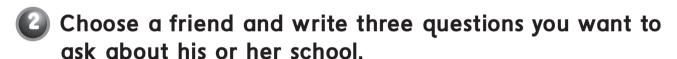
Name \_\_\_\_\_ Class \_\_





#### Listen and practice.

- 1. A: What's the name of your school?
  - B: Bedrock Elementary School.
- 2. A: How many students are there in your school?
  - B: About 500.
- 3. A: Do you have school lunch at your school?
  - B: Yes, we do. Every day.
- 4. A: Does your school have school buses?
  - B: No, it doesn't.
- 5. A: Do you have a school uniform?
  - B: Yes, we do.
- 6. A: What time does your school start?
  - B: It starts at 8 o'clock.



- 1. \_\_\_\_\_
- 2. \_\_\_\_\_
- 3. \_\_\_\_\_

### Three Hints Quiz



- Hint 1: It's a type of clothing.
- Hint 2: You wear it to school.
- Hint 3: Parts of it are: jackets, trousers, or skirts.



#### Goal 18 - My School is Cool! Finding Out Time

I can write about my school and talk about it.

Name \_\_\_\_\_ Class \_\_\_





#### Listen and write about Jasmine's school.

Hi! Let me introduce my school.	
The name of my school is	•
There are about	students in my school.
We	_ school lunch at our school.
Our school	a school bus.
Our school starts at	

### Write about your school.

- 1. My English teacher is Mrs. / Miss / Mr. \_\_\_\_\_\_.
- 2. The best place in our school is \_\_\_\_\_\_

Hints: our classroom, the hall, the school yard, the library

- 3. My best friend at school is \_\_\_\_\_\_.
- 4. My favorite school subject is \_\_\_\_\_\_.

### Three Hints Quiz



Hint 1: This is a person.

Hint 2: He or she works in a school.

Hint 3: He or she teaches students.

A: \_\_\_\_\_





#### Goal 19 - My School is Cool! Grammar in Action

I can talk about my favorite subject this year and last year.

Name

Class



1 L

#### Listen and fill in the missing words.

This year Amal likes \_\_\_\_\_\_\_.

Last year she liked \_\_\_\_\_\_.

This year Hashim likes \_\_\_\_\_\_.

Last year he liked \_\_\_\_\_\_.

2

#### Write about yourself.

My favorite subjects
This year \_\_\_\_

Last year \_\_\_\_


Our family trip

This year \_\_\_\_\_

Last year \_\_\_\_\_

#### Hints:

math, PE, science, English, social studies, history, art, language (Arabic, English, French, etc.)



### Three Hints Quiz



Hint 1: It's a subject.

Hint 2: Sometimes you draw.

Hint 3: Sometimes you use colored pens or crayons.



Fil	l in the missing v	words. Then listen and c	heck
	•	e second grade this year.	
	Last year	was in the	grade.
2.	My brother is in	the third grade this year.	- /
	Last year	was in the	grade.
3.	•	urth grade this year.	
	Last year	was in the	grade.
4.	Ali is in the fifth	grade this year.	•
	Last year	was in the	grade.
5.	Amal is in the six	th grade this year.	
	Last year	was in the	grade.
Re	ad the questions	and write answers abo	ut yourself
1.	What subject did	d you like most last year?	-

### Three Hints Quiz



Hint 1: It's the name of a month.

Hint 2: It's before October and after August. Hint 3: It's the ninth month of the year.

#### Goal 21 - My School is Cool! Reading and Writing

I can read the *Rana Had a Little Lamb* chant, rewrite it in the present tense, and present it with pictures.

Name \_\_\_\_\_ Class \_\_\_\_



Hints:

was made

went had

followed



Fill in the missing words with past tense verbs. Then listen and check.

### Rana Had a Little Lamb

Rana \_\_\_\_\_ a little lamb.

Its fleece \_\_\_\_\_ white as snow.

Everywhere that Rana \_\_\_\_\_\_.

The lamb \_\_\_\_\_ sure to go.

It \_\_\_\_\_ her to

school one day,

Which \_\_\_\_\_ against

the rules.

It \_\_\_\_\_ the children

laugh and play,

To see a lamb at school.









Hint 1: It's an animal.

Hint 2: It's the mother of a lamb.

Hint 3: It gives us wool.

A: \_\_\_\_\_



### Goal 22 - My School is Cool! Reading and Writing



I can read and write Our English Class Rules, make a poster with pictures, and present it.

Name \_\_\_\_\_ Class \_\_\_\_\_

Write three more rules that you have to follow at school. Use the rules on page 23 of your Student's Book as examples.

Write three home rules. What do your parents tell you to do or not to do?

Don't \_\_\_\_\_

Remember to \_\_\_\_\_

Three Hints Quiz



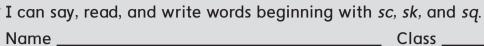
Hint 1: It's an animal.

Hint 2: It lives in the sea.

Hint 3: It has eight legs.









Listen and circle the words you hear.

. (0)	
CD3 24	

skateboard skate scarf

square

squid

squeeze

sky

scary

scan

skirt

Find the letters and write the words.

s e q r e t s u z s k r q i











Fill in the missing words.

- 1. If you want to make fresh orange juice, \_\_\_\_\_ some oranges.
- 2. Your \_\_\_\_\_ is too long. You are going to step on it and fall.
- 3. Sharks are very \_\_\_\_\_. I never want to see a real one.

### **Three Hints Quiz**



Hint 1: It's an animal.

Hint 2: It's big.

Hint 3: It gives us milk.

A:





I can read about someone's school and write about my own school.

Name

Class





#### Answer the questions about your school.

1.	What's the name of your school?
2.	Where is it?
3.	Are there many classrooms in your school?
4.	How many students are there?
5.	How many students are in your class?
6.	Is there a library?
	Are there library rules?
	Can you write one library rule?
	Is there a large school yard?
	What do you do in the vard?

Write his/he	questions ol.	to	ask	your	brother	or	sister	about

11. Is there a "smart classroom" in your school? \_\_\_\_\_

### Three Hints Quiz



Hint 1: It's a room.

Hint 2: There are many books.

Hint 3: You go there to read or study.

A: \_\_\_\_\_





I can say two things I should or shouldn't do to live a healthy life. Class





Listen and match with the pictures.

1. What should you do to live a healthy life?

A: I should get up early. \_\_\_

B: I should go to bed early. \_\_\_

2. What should you do to live a healthy life?

C: I shouldn't eat junk food. \_\_\_

D: I shouldn't play too many computer games.



E: I shouldn't watch too much TV. \_\_\_

F: I should do some exercise.





Write two things you should do and two things you shouldn't do to live a healthy life.

2. \_\_\_\_\_

4.



#### **Three Hints Quiz**



Hint 1: You shouldn't drink too much of it.

Hint 2: It tastes sweet, like candy.

Hint 3: It usually has bubbles in it.



#### Goal 26 • A Healthy Life: Finding Out Time

I can say if I live a healthy life or not.

Name Class



### Read and practice.

- 1. I always do is 10 points.
- 2. I usually do is 8 points
- 3. I sometimes do is 5 points.
- 4. I usually don't is 2 points.
- 5. I never do is 0 points.

### Write your points.

- I get up early.
   I eat breakfast.
- 3. I go to bed early. (
- 4. I brush my teeth. (
- 5. I play outside with my friends.(
- 6. I take a bath or shower. (





#### Listen and then write if you live a healthy life or not.

Hello. I'm \_\_\_\_\_. Let me tell you about my healthy life.

I got \_\_\_\_\_ points. I think I live a very / so-so healthy life.

/ I don't think I live a healthy life at all. From now on, I should

and I shouldn't \_\_\_\_\_\_. That's all.

### Three Hints Quiz



- Hint 1: You sometimes eat it in the morning.
- Hint 2: You use it in cakes and other dishes.
- Hint 3: It's hard on the outside but it breaks easily.





I can answer two past tense questions about what I did this morning.

Name

Class





- Did you get up early this morning?
   Yes, I got up early this morning.
   No, I didn't get up early this morning.
- Did you drink milk this morning?
   Yes, I drank milk this morning.
   No, I didn't drink milk this morning.
- Did you eat breakfast this morning?
   Yes, I ate breakfast this morning.
   No, I didn't eat breakfast this morning.
- 4. Did you brush your teeth this morning?Yes, I brushed my teeth this morning.No, I didn't brush my teeth this morning.



2	Write	two	sentences	about	what	you	did	this	morning	3.
---	-------	-----	-----------	-------	------	-----	-----	------	---------	----

1.			

#### 2. \_\_\_\_\_

### Three Hints Quiz



Hint 1: It's a drink made from leaves.

Hint 2: The color is brown.

Hint 3: Some people drink it with milk and sugar.



#### Goal 28 - A Healthy Life: Grammar in Action

I can ask a partner or teacher two questions about what they did this morning.

Name \_\_\_\_\_ Class \_\_\_\_\_

#### Write two questions you want to ask your partner.

1. Did	?
_	

2. Did \_\_\_\_\_\_\_

### Listen and fill in the chart.

Present	Past	Present	Past
1.	played	2. get up	
3. talk		4.	ate
5.	brushed	6. do	
7. watch		8.	went to bed
9. drink		10. cook	

### Read and match with the pictures.

- 1. I didn't get up early this morning. \_\_\_
- 2. I didn't eat breakfast this morning. \_\_\_
- 3. I didn't go to bed early.
- 4. I didn't watch TV at all last night.











### Three Hints Quiz



Hint 1: It's a greeting.

Hint 2: You usually say it at night.

Hint 3: You say it before you go to bed.



I can read and practice the Early to Bed chant by myself.

Name \_\_\_\_\_ Class \_\_\_\_



	E
CD3 30	
CD3 30	

Listen and fill in the missing words.

Early to Bed

\_\_\_\_\_ to bed

And \_\_\_\_\_ to rise,

Makes you

and \_\_\_\_\_.

Late to Bed

\_\_\_\_\_ to bed

And \_\_\_\_\_ to rise,

Makes you

**and** \_\_\_\_\_\_.

Hints:

Hints:

wise

healthy

early

wealthy

tired

grumpy

late





2 Three Hints Quiz



Hint 1: It's a person.

Hint 2: This person has a lot of money.

Hint 3: Maybe he or she lives in a big house.

A: A w\_\_\_\_\_ person.



#### Goal 30 - A Healthy Life: Reading and Writing

I can ask and answer questions about aches and give reasons.

Name

Class





#### Listen and match parts A and B.



A	BECAUSE	В
He has a headache	because	she has a bad cold.
He has a stomachache	because	he ate a whole pizza by himself.
She has a toothache		I went to sleep very late last night.
She has an earache		he watched DVDs until very late last night.
I'm very tired		she never goes to the dentist.

#### Write and say what each person should or shouldn't do.

1.	He has	a h	eadache.	He	should	wear	glasses.
----	--------	-----	----------	----	--------	------	----------

2. \_\_\_\_\_

3. \_\_\_\_\_

4. \_\_\_\_\_





Hint 1: It's a person.

Hint 2: This person works in the hospital.

Hint 3: This person wears a white coat.

A: He is a \_\_\_\_\_.





I can say, read, and write words with *ur* and *ir*.

Name \_\_\_\_\_



Listen and match. Then write the words.

CD3 32			
	ur	ir	

1.	turtle

Class

2. \_\_\_\_\_

3. \_\_\_\_\_

4. \_\_\_\_\_

5. \_\_\_\_\_

6. \_\_\_\_\_

Read and fill in the missing words.

farm purple park bird flew away

#### Story of a Horse from a Farm

A horse from a \_\_\_\_\_ asked a \_\_\_\_ bird in the \_\_\_\_\_, "Do you like corn?" "Yes, I do," answered the purple \_\_\_\_\_.

And chirp, chirp, she \_\_\_\_\_\_.

#### Three Hints Quiz

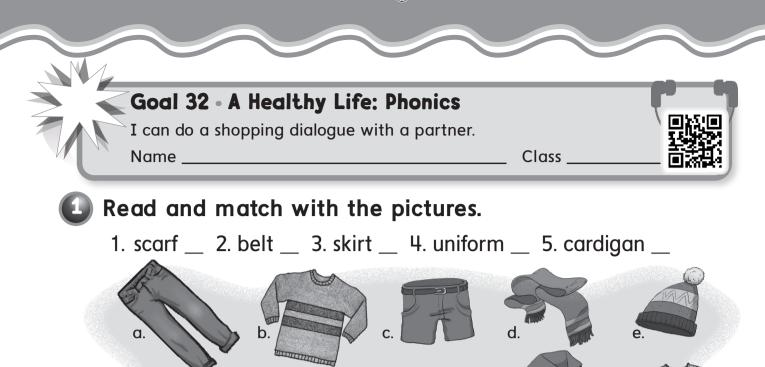


Hint 1: It's a place.

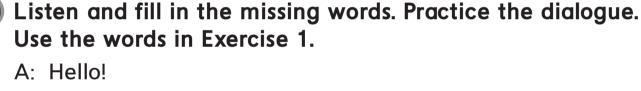
Hint 2: There are trees and flowers.

Hint 3: Sometimes there are swings and slides.





6. T-shirt 7. sh	orts 8. trouse	rs 9. sweater	10. warm hat _



Can I help you?

### Three Hints Quiz



Hint 1: It's warm.

Hint 2: It's made from wool.

Hint 3: It has buttons at the front.

A: \_\_\_\_\_



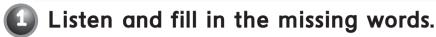


I can tell a partner how to get to two places on the map.

Name

Class








A: Excuse me. Where's the \_\_\_\_\_?

B: Go straight, turn \_\_\_\_\_\_, and you'll find it on your

A: Is it far from here? B: It's only a few \_\_\_\_\_\_.

A: Thank you. B: You're welcome.

Say how to get there using the map. Start at the circle.



- 1. Where's the train station?
- 2. Where's the bus stop?
- 3. Where's the elementary school?

### Three Hints Quiz



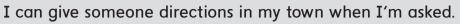
Hint 1: It's a store.

Hint 2: It's usually very big.

Hint 3: There are many kinds of food in the store.











Listen and draw.

Name



С

Class



D

Draw a map from your house to your school, or to the nearest bus stop, train station, or convenience store.





Hint 1: There are usually a lot of children there.

Hint 2: The children are usually 1st to 6th graders.

Hint 3: There are teachers there, too.


A: \_\_\_\_\_





### Goal 35 - Hanging Out in Town: Grammar in Action









### Listen and match.

- 1. I'm going to the \_\_\_
- 2. You're going to the \_\_\_
- 3. He's going to the \_\_\_
- 4. She's going to the \_\_\_
- 5. We're going to the \_\_\_
- 6. They're going to the \_\_\_

### Hints:



stationery store



candy store



**DVD** store



bakery



bookstore



flower store

## Read and write the answers.

- 1. A \_\_\_\_\_ sells staplers and staples.
- 2. A \_\_\_\_\_ sells candy.
- 3. A \_\_\_\_\_ sells DVDs.
- 4. A \_\_\_\_\_ sells bread and cakes.
- 5. A \_\_\_\_\_\_ sells books.
- 6. A \_\_\_\_\_ sells flowers.

## Three Hints Quiz



Hint 1: It's a store.

Hint 2: It usually smells very good.

Hint 3: You can get fresh bread there.

A: \_\_\_\_\_





I can say what I want and where I'm going to buy it.

Name

Class





## Listen and fill in the missing words.

1. I want \_\_\_\_\_\_ and \_\_\_\_\_.

I'm going to the \_\_\_\_\_.

2. I want some \_\_\_\_\_.

I'm going to the \_\_\_\_.

3. I want some \_\_\_\_.

I'm going to the \_\_\_\_.

4. I want some \_\_\_\_.

I'm going to the \_\_\_.

5. I want some \_\_\_.

I'm going to the \_\_\_.

6. I want some

Hints:



pens and pencils



magazines



I'm going to the \_\_\_\_\_



DVDs



bread



- Listen again and practice the sentences.
- Three Hints Quiz



Hint 1: It's a restaurant.

Hint 2: It has drinks and some food.

Hint 3: It always has fries and burgers.

A: \_\_\_\_\_





I can read and chant the *There Was a Little Green House* chant.





# There Was a Little Green House

There was a little green house,

And in the little green house,

There was a little brown house,

And in the little brown house,

There was a little yellow house,

And in the little yellow house,

There was a little white house,

And in the little white house,

There was a little red heart.



Change colors and say the chant.

silver, gold, black, beige, dark green, light orange, gray, bright pink

Three Hints Quiz



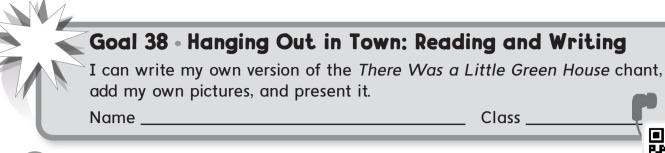
Hint 1: Everyone has one.

Hint 2: We can't live without it.

Hint 3: It moves blood around your body.

A: \_\_\_\_\_






1

### Change house to one of these words and chant.

There was a little green ...,
And in the little green ...,
There were three little brown ...
And in the little brown ...,
There were little yellow ...,
And in the little yellow ...,
There were little white ...,
There were little white ...,
There were little red ....





### Listen and fill in the missing words.

- 1. There's a \_\_\_\_\_\_near my house.
- 2. There are many \_\_\_\_\_\_ in my town.
- 4. There were many \_\_\_\_\_\_ in the street last night.

# Three Hints Quiz



Hint 1: It's an animal with big jaws and sharp teeth.

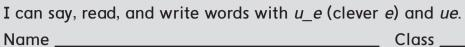
Hint 2: It's usually very big.

Hint 3: It lives in water.

A:	













- 1. tiss \_\_\_\_\_
- 3. c \_\_\_\_ t \_\_\_\_
- 5. gl \_\_\_\_\_

- 2. bl \_\_\_\_
- 4. J \_\_\_\_\_ n \_\_\_\_
- 6. barbec \_\_\_\_\_

## Read and match with the pictures.

- 1. barbecue \_\_\_\_\_
- 3. cube \_\_\_\_\_
- 5. cute \_\_\_\_\_

- 2. huge \_\_\_\_
- 4. tissue \_\_\_\_\_
- 6. glue \_\_\_\_\_

















## Three Hints Quiz



Hint 1: It comes in a small bottle or tube.

Hint 2: It has a strong smell.

Hint 3: You use it to fix or stick things.

A:











- 1. No parking. \_\_\_
- 2. Keep off the grass. \_\_\_
- 3. No skateboards. \_\_\_
- 4. No bicycles. \_\_\_
- 5. No shouting. \_\_\_
- 6. Library. \_\_\_
- 7. Warning! Please switch off all cell phones. \_\_\_
- 8. Please do not litter. \_\_\_
- 9. No eating. No drinking. \_\_\_
- 10. No balls. \_\_\_





Class

















## Write the names of the signs. Use the hints.

1.			

2. \_\_\_\_\_

7		
3		

4. \_\_\_\_\_

_		
J.		

6.















## Three Hints Quiz



Hint 1: It's a sign.

Hint 2: It's usually red and white.

Hint 3: It means don't go!

A: \_\_\_\_\_



### Goal 41 - My Dream Vacation: Finding Out Time

I can say where I'm going, how long it takes, and what I'm going to do on a trip.

Name \_\_\_\_\_ Class \_\_\_\_



- 1. I'm going to Makkah. It takes about four hours to get there. I'm going sightseeing.
- 2. I'm going to Sydney. It takes about sixteen hours to get there. I'm going sailing.
- 3. I'm going to Vancouver. It takes about fifteen hours to get there. I'm going snowboarding.



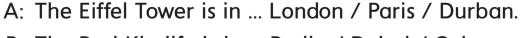
### Place:

Time it takes: 2 hours, 3 hours, 4 hours, 5 hours, 6 hours, 7 hours, 8 hours, 9 hours, 10 hours, 12 hours, 15 hours, 16 hours

Things to do: camping, sightseeing, fishing, sailing, skiing, diving, walking, shopping, snowboarding

Plan 1.			
Plan 2.			
_			

## Famous Places Quiz Circle the correct city.



B: The Burj Khalifa is in ... Berlin / Dubai / Cairo.

C: The Kingdom Tower is in ... Sydney / Riyadh / Dammam.





### Goal 42 - My Dream Vacation: Finding Out Time

I can do a dialogue between a flight attendant and a customer with a partner.

# Listen and practice the A part. Then listen again and practice the B part.

A: Good evening. What would you like to eat?

B: Hi. What do you have?

A: Beef or fish? Noodles or rice?

B: Beef and rice, please.

A: Here you go.

Name

B: Thank you.

A: You're welcome.



2	You	are	on	an	airplane.	Write	your	answers.
---	-----	-----	----	----	-----------	-------	------	----------

1. What would you like to drink?

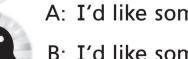
2. What would you like to eat?

3. What are you going to drink after dinner?

Hints:

orange juice,
apple juice,
water, cola
beef, fish,
noodles, rice
tea, coffee, juice,
green tea

## Missing Color Word Quiz



A: I'd like some \_\_\_\_\_ juice please.

B: I'd like some \_\_\_\_\_\_ tea please.

C: When you see a \_\_\_\_\_ light, you should stop.





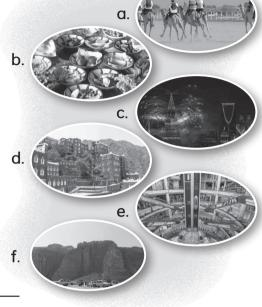




Name

## Listen and match with the pictures.

- 1. I'm going to visit the city of Abha in Asir.
- 2. You're going to watch camel races in Riyadh. \_\_\_
- 3. He's going to visit the Children's Art d. Show at the Kingdom Tower. \_\_\_
- 4. She's going to shop in Dubai. \_\_\_
- 5. We're going to go rock climbing in the Wadi Rum Reserve, in Jordan.
- 6. They're going to eat traditional dishes in Lebanon. \_\_



Class



### Read and fill in the missing words.

- Little Red Riding Hood is going to visit
- The big bad wolf is going to Grandma's house \_\_\_\_\_ Little Red Riding Hood.
- 3. The wolf is going to try and \_\_\_\_\_ Little Red Riding Hood.





### **Opposites Quiz**



- A: What's the opposite of up?
- B: What's the opposite of open?
- C: What's the opposite of hello?





I can say where I want to go on my trip and what I want to do there.

Name

Class





### Listen and draw lines.

CD3 45

Najran
Dubai
Riyadh
Sydney
Jeddah
Jizan
Jordan

Jordan Lebanon Oman walk
see
shop
watch
eat
buy
visit
climb

traditional dishes
along the sea
the camel races
a famous museum
some new computer games
for new clothes
the huge turtles near the beach
up a big rock in the Wadi
Rum Reserve
the old town

Write two places you want to go to on your trip and what you want to do there.

1.			

2. \_\_\_\_\_





A: It's white. You ski on it.

B: It's blue. You surf on it.

C: It's an animal. It says "Quack!"\_\_\_\_\_





### Goal 45 - My Dream Vacation: Reading and Writing

I can read the poem Vision 2030 Kingdom of Saudi Arabia by myself. Class



Listen and fill in the missing words.

This is the Kingdom of Saudi Arabia,

A \_\_\_\_\_ and blessed land,

Where the two Holy Mosques \_\_\_\_\_.

The future will be \_\_\_\_\_ and \_

For all the children of the land,

The vision will \_\_\_\_\_ true

And all will be \_\_\_\_\_ and \_

With the faith of the nation.

With health and education,

The vision will come \_\_\_\_\_

For all the population!

The ships will come and \_\_\_\_\_

From all over the globe.

Businesses big and \_\_\_\_\_\_,

The Kingdom they will \_\_\_\_\_

The leader of them all!



**Opposites Quiz** 



A: The opposite of *big* is \_\_\_\_\_\_.

B: The opposite of wrong is \_\_\_\_\_\_.

C: The opposite of weak is \_\_\_\_\_\_.



Hint adjectives: Bright, good, great, right, strong, true

> Hint verbs: Call, come, go, stand



### Goal 46 - My Dream Vacation: Reading and Writing

I can write my own chant, add my own pictures, and present it with my opinion.



Answer the questions.



1. Why are you here?

Because

Name \_

2. Why do you eat ice cream?

Because

3. Why are you holding your head?

Change the words and rewrite the chant *My Little Brother*. Use your imagination. You can write about someone else and give different reasons.



Missing Letter Quiz



A: When I feel happy, I \_\_\_\_ g h.

B: When I feel sad, I \_\_\_\_\_ \_\_\_\_.

C: It's blue. It rhymes with cry. \_\_\_\_ \_\_\_

6

### Goal 47 - My Dream Vacation: Phonics

I can read different words by myself and use *too* or *enough* to say if something is the right or wrong size, price, etc.

Name \_\_\_\_\_ Class \_\_\_\_\_



## Listen, find, and circle.

0	
CD3 48	

1. Sounds and Letters	2. Days
beautiful, clouds, seas, enough, interesting, silently, white, shining, barbecue, laughing, photo, square, scarf, squid	Sunday, Monday, Tuesday, Wednesday, Thursday, Friday, Saturday
3. Months	4. Pronouns
January, February, March, April, May, June, July, August, September, October, November, December	I, you, he, she, we, they mine, yours, his, hers, ours, theirs me, you, him, her, us, them

## Write the missing words.

1.	January,	, March,	
	May,	, July,	, September
		, November,	
2.		, Monday,	
	Wednesday	Friday	

## Missing Letter Quiz



A: W e \_\_\_\_ s d a y

B: F e \_\_\_ ary

C: S e \_\_\_ \_ m b e r



7	
2	
V	

### Goal 48 - My Dream Vacation: Phonics

I can read and write a short postcard from my trip.

Name

Class





Listen and read.

Write your own postcard. Draw some pictures of your holiday. Saturday, December 16th
Jeddah
Dear Mark,
How are you? I'm in Saudi Arabia.
It took ten hours to fly here.
I'm having a great time.
I'm learning to ride. It's fantastic.
The desert is amazing!
See you soon,
Omar

# Opposites Quiz



A: The opposite of *cold* is \_\_\_\_\_.

B: The opposite of *slow* is \_\_\_\_ \_\_\_\_.

C: The opposite of the beginning is the \_\_\_\_ \_\_!





We Can! is a new, exciting, and unique goal-oriented six-level series for elementary students. In We Can! McGraw-Hill Education provides the means for developing the three indispensable elements for success in English - a good curriculum, a good teacher, and good teaching material

#### **We Can! Unique Features:**

Easy to Evaluate

Two learning goals per lesson make progress easy to see for students, teachers, and parents.

• Spiral Curriculum

Students constantly recycle and reuse previously learned language.

• English for Real Communication

Students use English in a real, practical way inside and outside the classroom.

• Rhythm and Pronunciation

Students master rhythm and pronunciation skills through chants, movement, drama, and role-plays.

• Balanced Use of Phonics

Students learn good pronunciation and to read and write on their own.

Expansion of Discourse

Students develop language competence beyond the sentence level with carefully designed, fun, experience-based activities.





Name:		
School:		

